#### **Features**

#### Regulated Converters

- Universal Input 80-264VAC
- 100mW max No load Power Consumption
- Efficiency up to 79%
- High Operating Temperature Range (-40°C to +80°C)
- Isolated Output 3.75kVAC / 1 min
- Continuous Short Circuit Protection
- Meet EN55022 Class B
- EN, UL and CE Certified

#### Description

The RAC04-C/230 series are fully certified single and dual regulated AC/DC converters in an encapsulated PCB-mount package style with 3.75kVAC isolation and very low standby power consumption. The converters have SC protected single as well as dual outputs and meet EN55022 class B without any external components. Uses include board-level power supplies, home automation, instrumentation systems and standby applications.

Selection Guide					
Part Number	Input Voltage (VAC)	Output Voltage (VDC)	Output Current (mA)	Efficiency (Typ.) (%)	Max. Capacitive Load**
RAC04-3.3SC/230	80-264	3.3	1200	72	10000μF
RAC04-05SC/230	80-264	5	800	75	7200µF
RAC04-12SC/230	80-264	12	333	77	1000μF
RAC04-15SC/230	80-264	15	267	78	820µF
RAC04-24SC/230	80-264	24	167	79	220µF
RAC04-0512DC/230	80-264	5/12	720/33	75	4700/100μF
RAC04-05DC/230	80-264	±5	±400	76	±3300µF
RAC04-12DC/230	80-264	±12	±166	78	±680µF

<sup>\*\*</sup> measured @115VAC

pecifications (measured at TA 25	5°C, full load after warm-up)	
Input Voltage Range (with Derating)	80-264VAC or 113-373VDC	
Input Frequency		47-440Hz
Input Current (Full Load)	115VAC/230VAC	98mA / 64mA max
Inrush Current	115VAC/230VAC	15A / 30A max
No Load Power Consumption	115VAC/230VAC 50/60Hz	100mW max
Output Voltage Accuracy (Full Load)	Single Outputs	±2% typ
	Dual Outputs	±2% typ
	5V / 12V	±2% / ±10% typ
Line Voltage Regulation (90-264VAC)	Single Outputs	±0.2% typ
	Dual Outputs	±0.2% typ
	5V / 12V	±0.2% / ±1% typ
Load Voltage Regulation	3.3V/5V Output	±1% typ
(10% - 100% load)	All Others	±0.5% typ
	5V / 12V	±1% / ±5% typ
Output Ripple&Noise		200mVp-p typ
(measured @ 20MHz of bandwidth w	ith 0.1µF & 47µF parallel capacitors)	
Switching Frequency (Full Load)		67kHz typ
Hold-Up Time	115VAC	15ms min
Minimum Load		0%
Isolation Voltage	Input-Output	3.75kVAC / 1minute
Leakage Current	230VAC / 50Hz	0.25mA max
Isolation Resistance		100M Ω min
		continued on next page

continued on next page

#### **POWERLINE**

AC/DC-Converter with 3 year Warranty



## 4 Watt Single & Dual Output







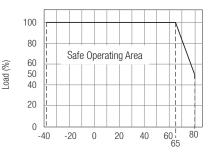


EN-60950-1 certified UL-60950-1 certified

**RACO4-C/230** 

## **Derating-Graph**

(Ambient Temperature)



Ambient Temperature Range (°C)

## **POWERLINE**

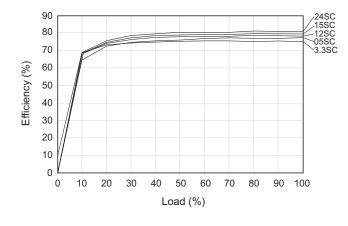
AC/DC-Converter

# RACO4-xxxC/230 Series

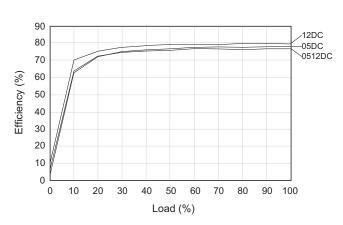
pecifications (measured at TA 25°C	C, full load after warm-up)		
Short Circuit Protection			Auto Recovery
Over Voltage Category			OVC II
Operating Temperature Range			-40°C to +65°C (without Derating)
	Natural Convection		-40°C to +80°C (with Derating)
Storage Temperature Range			-40°C to +100°C
Case Material			UL94V-0 Black Plastic
Relative Humidity	Non-condensing		95% RH max.
Package Weight			31.5g typ.
Dimension	(L x W x H)		36.7 x 27.2 x 17.1mm
EMC	Conducted and Radiated		EN55022 Class B
	Noise Immunity		EN55024
MTBF (+25°C)	MIL-HDBK-217F		500 x 10 <sup>3</sup> hours
Certification	CE		EN55022 Class B
	UL General Safety	Report: E224736	UL60950-1, 2nd Edition
	EN General Safety	Report: SPCLVD1210098	EN60950-1, 2nd Edition + A12:2011

#### Efficiency vs Load

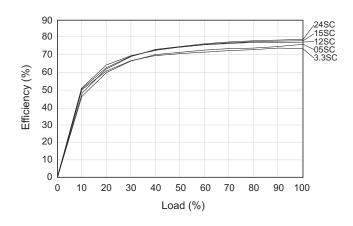
#### Single Output 115VAC



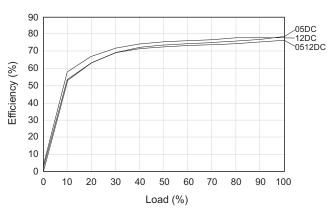
#### Dual Output 115VAC



#### Single Output 230VAC



#### **Dual Output 230VAC**



### **POWERLINE**

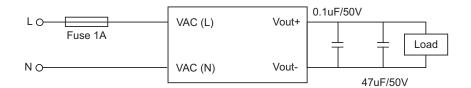
AC/DC-Converter

# RACO4-xxxC/230 Series

**Specifications** (measured at TA 25°C, full load after warm-up)

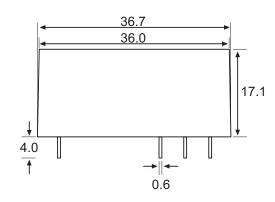
# 100 80 80 SAFE OPERATING AREA 20 0 80 90 100 115 230 264 Input Voltage (VAC)

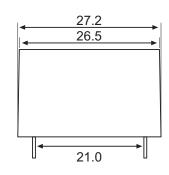
#### **Application Note:**

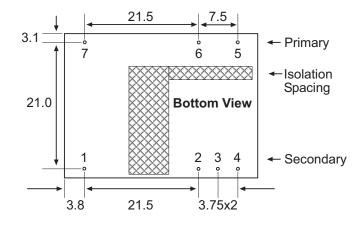


- 1. Recommended external input fuse 1A/slow blow type.
- 2. To measure the output ripple & noise connect 0.1uF/50V & 47uF/50V @20MHz, as close to pins as possible with nominal input and full load. Please see above.

#### **Package Style and Pinning**







Pin Connections						
Pin#	Single Out	<b>Dual Output</b>	Dual Output			
1	No Pin	No Pin	No Pin			
2	+VDC out	+Vout	+Vout			
3	-VDC out	Com	Com			
4*	NC	-Vout	+12V			
5	VAC in (L)	VAC in (L)	VAC in (L)			
6	VAC in (N)	VAC in (N)	VAC in (N)			
7*	NC	NC	NC			

NC = No Connection

 $xx.x = \pm 0.5$ mm  $xx.xx = \pm 0.25$ mm

The product information and specifications are subject to change without prior notice. All products are designed for non-safety critical commercial and industrial applications.

The Buyer agrees to implement safeguards that anticipate the consequences of any failures that might cause harm, loss of life and/or damage property.

<sup>\*</sup> Pins 4 and 7 are NC but need 4mm minimum clearence to ground for safety.