Features

Regulated Converters

- 30mW max of No Load Power Consumption
- High efficiency up to 80%
- Isolated Output 3kVAC / 1 min
- Short Circuit Protection
- Overvoltage Protection
- Meet EN55022 and FCC Class B
- Built-In Fusible Resistor

Descritption

The ultra-compact wired RAC03-C/277/W modules are available with output voltages of 3.3, 5, 9, 12, 15, and 24V, and the input-to-output isolation is approximately 3kVAC/1min. With a standby consumption of 30mW typical, the mini power supplies are particularly suitable for energy-saving sleep mode and standby applications. Because of its compact design (height <17 mm), it is a versatile solution for home automation and other similar applications. Complete with an integrated input filter, the series has enhanced EMI performance and complies with EN55022, class B. The mini power supplies are also protected against short circuit with fully automatic restart after the error has been solved. The converters are EN/UL60950-1 certified and come complete with a 3 year warranty.

Selection Guide					
Part Number	Output Voltage (VDC)	Max. Current (lo, max)	Ripple & Noise (mV) ⁽¹⁾	Constant Current Range (mA) ⁽²⁾	Efficiency (typ.) (%)
RAC03-3.3SC/277/W	3.3	900mA	200	1050-1350	71
RAC03-05SC/277/W	5	600mA	150	700-880	76
RAC03-12SC/277/W	12	250mA	150	310-390	78
RAC03-24SC/277/W	24	125mA	150	160-195	80

pecifications (@ TA 25°C, nominal inp	out 100-277VAC after warm-up time with rated output o	current unless otherwise noted)	
Input Voltage Range	without Derating	85-305VAC or 110-430VDC	
	with 95% Derating	80-305VAC or 115-430VDC	
Input Frequency		47-440Hz	
Input Current (full Load)	115VAC/230VAC	70mA / 45mA typ.	
Inrush Current	115VAC/230VAC	15A/30A max.	
No Load Power Consumption	80-305VAC / 47-440Hz	30mW max.	
Output Voltage (Vout nom.)		3.3V-24V	
Minimum Load		0%	
Line Voltage Regulation	LL-HL at Full Load	1.5% max.	
Load Voltage Regulation (3)	10-100% Load	±6% max.	
Switching Frequency	Full Load	45kHz typ.	
Isolation Voltage	Input-Output	3kVAC / 1 minute	
Leakage Current	80-305VAC / 47-440Hz	10μA max	
Isolation Resistance	Input-Output	1GΩ min	
Short Circuit Protection		Continuous, Auto Restart	
Over-Voltage Protection	Zener clamp, set at 4.4V-5.0V for 3.3V and		
	112-140%	of its nominal output voltage	
Over Voltage Category		OVC I	
Operating Temperature	natural convection, without derating	-25°C to +75°C	
	natural air convection, with derating	-25°C to +85°C	
Storage Temperature		-40°C to +85°C	
Case Material		UL94V-0 black plastic	
Potting Material		Silicone	
Relative Humidity		95% RH max.	
Package Weight		30g	
Package Quantity		30 pcs	
MTBF	TA = 25°C	> 1.000 x 10 ³ hours	
(using MIL-HDBK217F)	$TA = 75^{\circ}C$	$> 100 \times 10^3 \text{ hours}$	
Physical	Dimension (LxWxH)	38.25 x 24.35 x 17.40 mm	
		continued on next page	

continued on next page

POWERLINE

AC/DC-Converter with 3 year Warranty



3 Watt Single Output



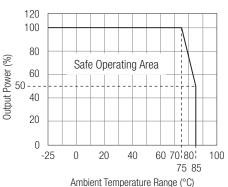


EN-60950-1 Certified IEC-60950-1 Certified UL-60950-1 Certified

RAC03-C/277/W

Derating-Graph

(Ambient Temperature)



Refer to Application Notes

POWERLINE AC/DC-Converter

RACO3-xxxC/277/W Series

Specifications (@ TA 25°C, nominal input 100-277VAC after warm-u	up time with rated output current unless otherwise noted)
---	---

EMC	Conducted and Radiated	EN55022, Class B
Noise Immunity		EN55024
Safety Standard		
IEC General Safety	CB-Report: 1311035-CB	IEC-60950-1 2nd Edition
EN General Safety		EN-60950-1 3rd Edtion
UL General Safety	Report: E224736-A17	UL-60950-1

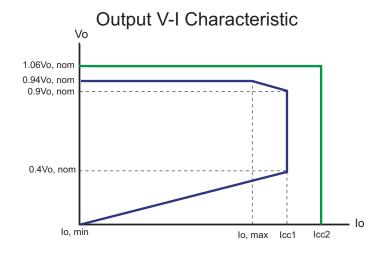
Notes:

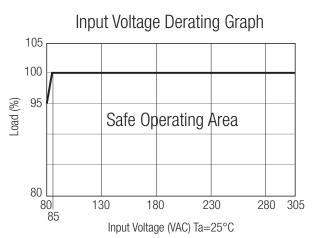
Note1: Ripple and Noise is maximum peak-to-peak voltage value measured at output within 20Mhz bandwith, at rated line voltage and output load ranges.

Note2: Constant Current operation region is within 45% - 90% of Vo, nom. The Range includes all the tolerance of current precise, line regulation and load regulation. Typically, the current tolerance could be within ±7% at rated input voltage and output operation region for every single unit.

Note3: "Total Regulation" is the output voltage tolerance which includes initial voltage precise, thermal drift, line regulation and load regulation at rated input voltage and load condition.

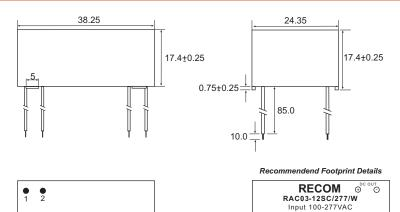
Typical Characteristic





Package Style and Pinning

Bottom View



Wired Connections

Wired color	Туре	Function	
1 Brown	UL-1015 AWG#22	VAC in (L)	
2 Blue	UL1015 AWG#22	VAC in (N)	
3 Red	UL-1430 AWG#22	+VDC out	
4 Black	UL-1430 AWG#22	-VDC out	

Tolerance ± 0.5 mm unless otherwise specified

The product information and specifications are subject to change without prior notice. All products are designed for non-safety critical commercial and industrial applications.

The Buyer agrees to implement safeguards that anticipate the consequences of any failures that might cause harm, loss of life and/or damage property.

Output 12V/250mA