Features	 115°C Maximum Case Temperature -40°C Minimum Temp.
ICE	 Built-in FCC/EN55022 Class B Filter 4:1 Wide Input Voltage Range
Technology*	 Six Sided Shielded Enclosure Ribbed or Baseplate Case Styles
	• Min. Efficiency 87%
	 3kVDC Isolation
	Low Quiescent Current

Description The RPP30-W series 4:1 input range DC/DC converters are ideal for high end industrial applications and COTS Military applications where a very wide operating temperature range of -40°C to +115°C is required. Although the case size is compact, the converter contains a built-in filter EN55022 Class B / FCC Level B without the need for any external components. The RPP30-W is available in two case styles: the ribbed case and the base-plate case for high vibration, bulkhead-mounting or for passive cooling applications. They are UL-60950-1 certified.

Part Number	Input Range VDC	Output Voltage VDC	Output Current mA	Input ⁽¹⁾ Current mA	Efficiency ⁽²⁾ (Min.)
RPP30-243.3SW	9-36	3.3	8400	57/1326	87%
RPP30-2405SW	9-36	5	6000	62/1397	89%
RPP30-2412SW	9-36	12	2500	27/1420	87%
RPP30-2415SW	9-36	15	2000	31/1436	87%
RPP30-2424SW	9-36	24	1250	31/1436	87%
RPP30-483.3SW	18-75	3.3	9000	46/704	87%
RPP30-4805SW	18-75	5	6000	38/710	89%
RPP30-4812SW	18-75	12	2500	15/727	87%
RPP30-4815SW	18-75	15	2000	19/718	87%
RPP30-4824SW	18-75	24	1250	19/718	87%
RPP30-2412DW	9-36	±12	±1250	32/1453	87%
RPP30-2415DW	9-36	±15	±1000	30/1436	87%
RPP30-2424DW	9-36	±24	±625	30/1436	87%
RPP30-4812DW	18-75	±12	±1250	18/727	87%
RPP30-4815DW	18-75	±15	±1000	20/718	87%
RPP30-4824DW	18-75	±24	±625	20/718	87%

** add suffix for case options

SUFFIX INFORMATION

none = Standard Ribbed Case -B = Baseplate Case

For other CTRL logic (-1), case style (-F) or low temperature options (-L, -M, -T) please contact RECOM for availability.

POWERLINE+ DC/DC-Converter

with 3 year Warranty



30 Watt 4:1 Single & Dual Output



UL-60950-1 Certified E224736



* ICE Technology

ICE (Innovation in Converter Excellence) uses state-of-the-art techniques to minimise internal power dissipation and to increase the internal temperature limits to extend the ambient operating temperature range to the maximum. Refer to Application Notes

POWERLINE+ DC/DC-Converter

RPP30-5_DW Series

Specifications (typical at nominal input and 25°C unless otherwise noted)

Input Voltage Range	24V nomina	1	9-36VDC
	48V nomina	•	18-75VDC
Under Voltage Lockout	24V input	DC-DC ON (min.) DC-DC OFF (max.)	8.5VDC 8VDC
	48V input	DC-DC ON (min.)	17.5VDC
		DC-DC OFF (max.)	17VDC
Input Filter			Common Mode EMC Filter
Input Surge Voltage (100 ms max.)	24V Input		50VDC
	48V Input		100VDC
Input Reflected Ripple		and full load	300mAp-p
Start Up Time		and constant resistor load	20ms typ., 50ms max.
Remote ON/OFF (3)	Logic High Logic Low		Open or $3.0V < Vr < 5.5V$ Short or $0V < Vr < 1.2V$
Remote OFF input current	Nominal inp	ut	2mA typ.
Output Power			30W max.
Output Voltage Accuracy	Nominal Vin		±1.5%
Voltage Adjustability	Single Outpu	ut only	±5%
Minimum Load			0%
Line Regulation	low line, hig	h line at full load	±0.3%
Load Regulation	10% to 100	% full load	±0.5%
Cross Regulation (10% <> 100% Load)	Dual Output	s only	3% typ./ 5% max.
Ripple and Noise (20MHz bandwith limited) (measured with 1µF MLCC capacitor across outputs)	3.3V, 5V All others		80mVp-p typ. 27mV-60mVp-p max
Temperature Coefficient			±0.04%/°C max.
Transient Response	25% load st	ep change	800µs
Over Load Protection	% of full loa	d at nominal Vin	120% typ.
Short Circuit Protection			Power Limit, automatic recovery
Output Over Voltage Protection (refer to block diagram in Application Notes)		Converter	shutdown if Vout > Vout nominal +20%
Isolation Voltage		Rated at 2250VDC/1 min	ute, Flash tested at 3000VDC/1 second
Isolation Resistance			10MΩ min.
Isolation Capacitance (refer to block diagram in Application Notes)			3000pF max.
Operating Frequency			300 kHz \pm 30 kHz
Operating Temperature Range	Ambient, Fre	ee Convection	-40°C to see Calculation (Note 7)
Maximum Case Temperature			+115°C
Storage Temperature Range			-55°C to +125°C
Over Temperature Protection (refer to block diagram in Application Notes)			internal thermistor
Thermal Impedance (Natural convection)	Ribbed Case Ribbed Case		7.3°C/Watt 10°C/Watt
Relative Humidity			5% to 95% RH
Case Material ⁽⁶⁾			Aluminium
Potting Material			Silicone (UL94-V0)
Weight	Ribbed Case Baseplate C		39g 43g

POWERLINE+ DC/DC-Converter

RPP30-5_DW Series

Specifications (typical at nominal input and 25°C unless otherwise noted)

Packing Quantity	Ribbed Case Baseplate Case	4 pcs per Tube Single packed
Safety Standards		certified UL-60950-1, 1st Edition
Thermal Cycling		complies with MIL-STD-810F
Vibration		10-55Hz, 12G, 30 Min. along X, Y and Z
Conducted Emissions	EN55022	Class B
Radiated Emissions	EN55022	Class B
ESD	EN61000-4-2	Perf. Criteria B
Radiated Immunity	EN61000-4-3	Perf. Criteria A
Fast Transient (4)	EN61000-4-4	Perf. Criteria B
Surge (4)	EN61000-4-5	Perf. Criteria B
Conducted Immunity	EN61000-4-6	Perf. Criteria A
MTBF calculated according to BELLCORE TR-NWT-000332 ⁽⁵⁾		2195 x 10 ³ hours

Notes :

- 1. Typical values at nominal input voltage and no load/full load.
- 2. Min values at nominal input voltage and full load.
- The ON/OFF pin voltage is referenced to negative input. The pin is pulled high internally. ON/OFF control is standard with positive logic: e.g. RPP30-2405SW, RPP30-4805DW-B. Positive logic: 0= OFF, 1 = ON. The converter will be ON if the CTRL is left open.
- 4. Requires an external 100 μ F low ESR capacitor to meet EN61000-4-4 and EN61000-4-5
- 5. Case I: 50% Stress, Temperature at 50°C (Ground Benign).
- 6. To ensure a good all-round electrical contact, the baseplate is pressed firmly into place within the aluminium housing. The hydraulic press can leave tooling marks and deformations to both the housing and baseplate. The case is anodised aluminium, so there will be natural variations in the case colour and the aluminium is not scratch resistant. Any resultant marks, scratches and colour variations are cosmetic only and do not affect the operation or performance of the converters.
- 7. Example:

Rthcase-ambient = 7.3° C/W (vertical)	T _{case} = Case Temperature
Rthcase-ambient = 11°C/W (horizontal)	Tambient = Environment Temperature
Terre Terrelinet	Pdissipation = Internal losses
$R_{\text{thcase-ambient}} = \frac{\text{Tcase - Tambient}}{\text{Pdissipation}}$	Pin = Input Power
	Pout = Output Power
$P_{dissipation} = Pin-Pout = \frac{Pout}{n} - Pout$	$\eta = Efficiency$ under given Operating Conditions
	Rthcase-ambient = Thermal Impedance

$$P_{\text{dissipation}} = Pin-Pout = \frac{Pout}{n} - Pout$$

Practical Example:

Take the RPP30-2405SW with 90% load. What is the maximum ambient operating temperature? Use converter vertical in application.

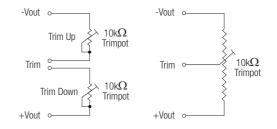
$Eff_{min} = 89\% @ V_{nom}$	
$P_{out} = 30W$	
$P_{outapp} = 30 \times 0.9 = 27W$	
$P_{\text{dissipation}} = \frac{Pout}{\eta} - P_{\text{out}}$	$R_{th} = \frac{Tcasemax - Tambient}{P_{dissipation}} > 7.3^{\circ}C/W = \frac{115^{\circ}C - Tambient}{3.34W}$
$\eta = -89\%$ (from Eff vs Load Graph)	$T_{ambient} = \underline{90.64^{\circ}C}$
$P_{\text{dissipation}} = \frac{27}{0.89} - 27 = 3.34 W$	



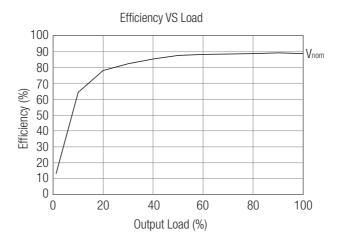
Typical Characteristics



External Output Trimming



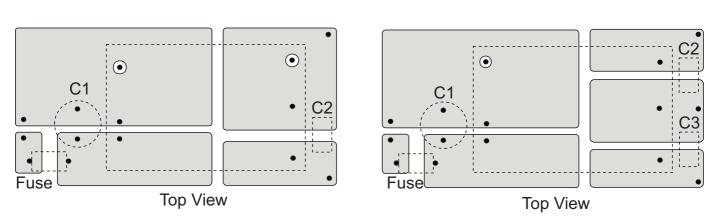
RPP30-4805SW



Recommended PCB Layout

Single Output





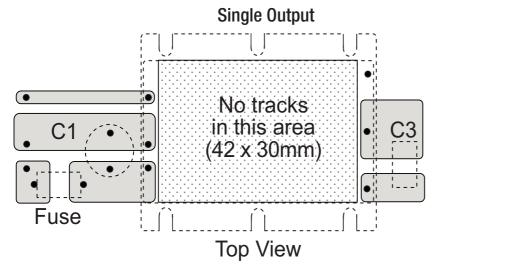
Dual Output

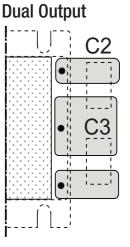


RPP30-5_DW Series

Recommended PCB Layout

Baseplate Case- suggested PCB layout

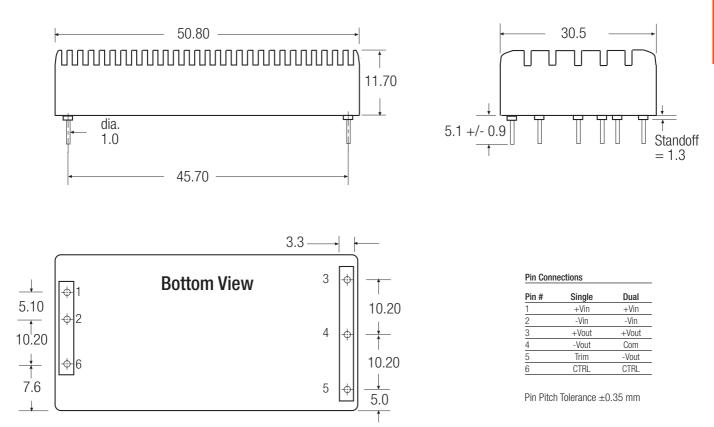




Input Fuse is recommended. Recommended fuse rating = double maximum input current, time delay type. Input Capacitor, C1, is required to meet EN61000 Surge and Fast Transient, otherwise it is not required for normal operation. Output Capacitors C2/C3 are recommended, but not required for normal operation. Typical capacitor values are 1µF MLCC To ensure optimum thermal performance, use large areas of copper on the PCB to assist with heat dissipation and mount the converter vertically.

Package Style and Pinning (mm)

Ribbed Case (Standard - no Suffix)

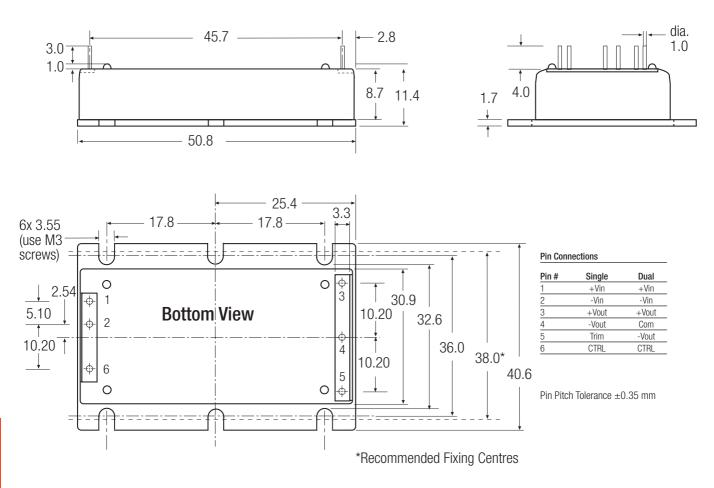




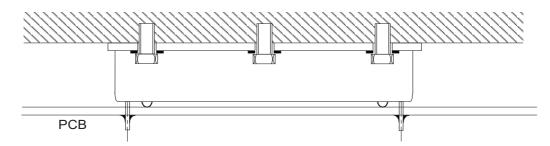
RPP30-5_DW Series

Package Style and Pinning (mm)

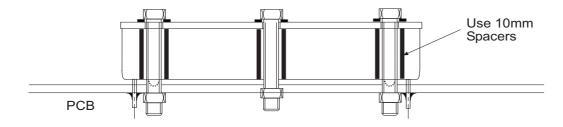
Baseplate Case (-B Suffix)



Baseplate Case Fixing - Mounting onto Heatsink/Bulkhead



Baseplate Case Fixing - Anti Vibration Mounting onto PCB



The product information and specifications are subject to change without prior notice. All products are designed for non-safety critical commercial and industrial applications. The Buyer agrees to implement safeguards that anticipate the consequences of any failures that might cause harm, loss of life and/or damage property.