

Models

Single output

Series AMER90C-CAZ

up to 3.75A | AC-DC / DC-DC | LED Driver / Converter



FEATURES:

- Constant current LED Driver or Converter
- Input range 90-305VAC/47-440Hz
- High Efficiency up to 91%
- 115VAC Operating temperature -50 to 85°C
- 230VAC Operating temperature -55 to 85°C
- Dimmable via resistive / 0-10Vdc / PWM
- 5 Years Limited Warranty

- Over Temperature Protection
- Waterproof Case rated IP68
- Power Factor Correction
- Short Circuit Protection
- Over Current Protection







Model	Max Output	Output Voltage	Voltage Output Input Input		Ef	Efficiency (%)			
Model	Power (W) ^①	Range (V) ^③	(A) ³	Voltage (VAC/Hz)	Voltage (VDC)	Mode of Operation	115 VAC	230 VAC	277 VAC
AMER90C-50180CAZ	90	36-50	1.8	90-305/47-	130-430	Constant Current	87	86	86
AMERSOC-30 TOOCAZ	90	30-30	1.0	440	130-430	Constant Voltage ²	88	87	87
AMEDOOC 26250CA7	90	24-36	2.5	90-305/47-	130-430	Constant Current	87	87	87
AMER90C-36250CAZ	90	24-30	2.5	440	130-430	Constant Voltage ^②	88	87	87
AMEDOOC 24275CA7	00	10.04	3.75	90-305/47-	120 420	Constant Current	86	86	86
AMER90C-24375CAZ	90	12-24	3.75	440	130-430	Constant Voltage ⁽²⁾	87	86	86

[®]Exceeding the maximum output power will permanently damage the converter.

NOTE: Aimtec limited warranty of 5 years is valid based on product operation at datasheet specifications at ambient temperature of 25°C, humidity<75%, nominal input voltage (115/230/277VAC) and at rated output load unless otherwise specified. See http://www.aimtec.com/terms-sale

AMER90C-CAZ's AC/DC LED drivers have electrical safeguards designed within to protect it from conventional electrical abnormalities with the levels listed in the safety table. Applications for use within rural agricultural, heavy industrial, and other areas or regions which are prone to 'dirty' electrical conditions which would subject any of the above models to excessive voltages surges or spikes, may damage or cause early life failure of product. In this case consideration should be made by the end user to ensure that adequate line or mains surge suppression is installed in front of Aimtec device to ensure the longevity of the products. Failure to identify excessive line surges violations prior to installation may damage sensitive equipment permanently.

Input Specifications

Parameters	Conditions	Typical	Maximum	Units
	115 VAC		1500	mA
Current (full load)	230 VAC		600	mA
	277 VAC		500	mA
	115 VAC		40	Α
Inrush current <2ms(cold start)	230 VAC		50	Α
·	277 VAC		60	Α
Leakage current	I/O		0.25	mA
	I/FG, O/FG		3.5	mA
	115 VAC	0.98		
Power factor	230 VAC	0.94		
	277 VAC	0.90		
External fuse	Recommended slow blow type	2.5		Α
Start-up time		1000		ms

[®]The dimming feature is not supported when units are used in Constant Voltage mode only,

[®]In constant current mode output current is maximum shown, in constant voltage mode output voltage is the maximum shown. All models can be ordered with optional North American colour input wires (black (L), white (N), green (GND)). Add "–NA" to part number when ordering.



up to 3.75A | AC-DC / DC-DC | LED Driver / Converter

Output Specifications

Parameters	Conditions	Typical	Maximum	Units
Current accuracy		±3		%
Line regulation	(LL-HL)	±2		%
Load regulation	0-100% load	±3		%
Ripple & Noise*		150		mV p-p
Hold-up time		100		ms
Current adjustment range		100-10		%
PWM dimming frequency		100-3,000		Hz
Analogue dimming		0-10		V

[®]Ripple and Noise are measured at 20MHz bandwidth by using a 0.1μF (M/C) or (C/C) and 47μF (E/C) parallel capacitor.

Isolation Specifications

Parameters		Conditions	Typical	Rated	Units
	I/O	3sec		3750	VAC
Tested voltage	I/FG			2000	VAC
	O/FG			500	VAC
Isolation resistance	ce	500VDC	>1000		ΜΩ

General Specifications

General Specifications					
Parameters	Conditions	Typical	Maximum	Units	
Switching frequency			125	KHz	
Over current protection		≧105		%	
Over voltage protection		≧105		%	
Short circuit protection		Continuous			
Short circuit restart		Auto recovery			
Over temperature protection		>105°C			
Operating temperature	(115VAC)	-50 to +85		°C	
(See Derating Table)	(230VAC)	-55 to +85		°C	
Cold Start-up Time	-55°C		35	Sec	
Maximum case temperature			100	°C	
Storage temperature		-55 to +95		°C	
Temperature coefficient		±0.02		% / °C	
Cooling	Free air convection				
Humidity			95	% RH	
Case material	Aluminum				
Potting		Epoxy (IP68 rated)			
Wires	UL1015 18AWG Input & 14AWG Output *20CM				
Weight		900		g	
Dimensions (L X H X W)	7.13 x 2.32 x 1.85 inches 181.00 x 59.00 x 47.00 mm				
MTBF	>400,000 hrs (MIL-HDBK-217F at +25°C)				

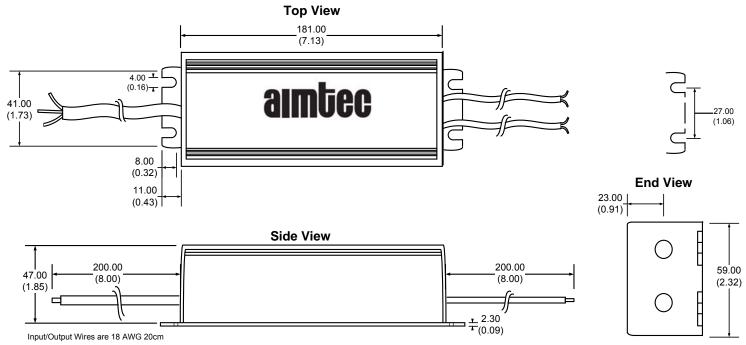
Safety Specifications

Parameters	
Agency approvals	CE
Standards	EN55022, class B, EN60529(IP68), EN61347-1, EN61347-2-13
	Note: also designed to meet cULus, UL8750, UL60950-1



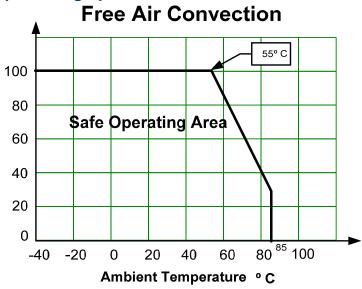
up to 3.75A | AC-DC / DC-DC | LED Driver / Converter

Dimensions



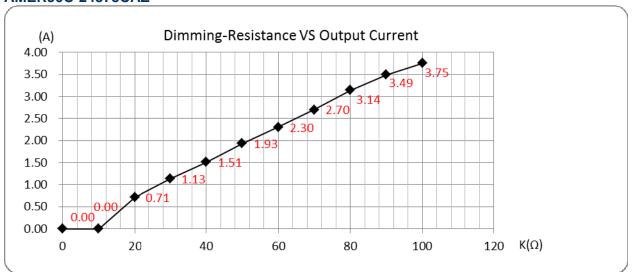
Measurements in Millimeters (inch) Case Tolerance: ±0.5 (±0.02)

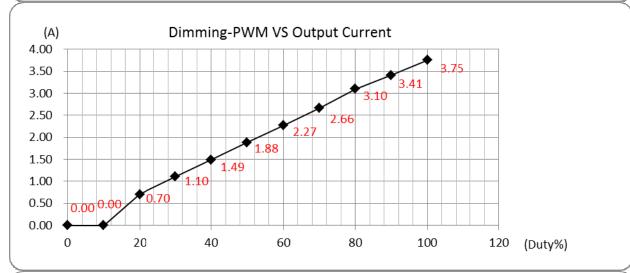
Temperature graph

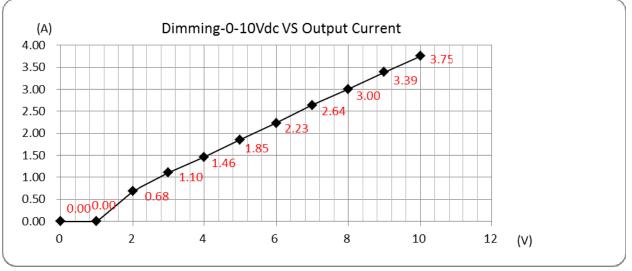




Dimming Performance AMER90C-24375CAZ



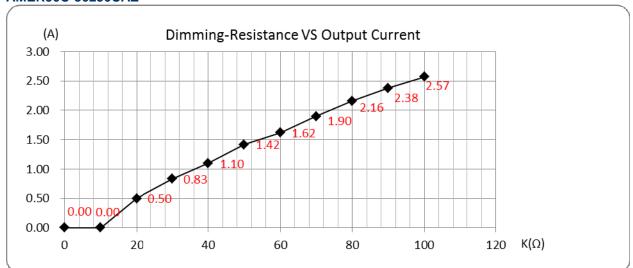


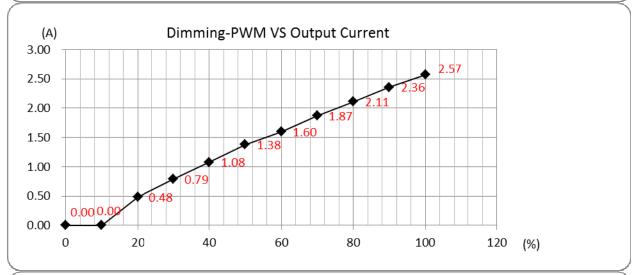


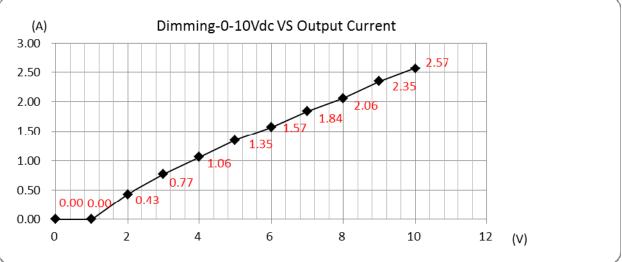
4 of 6 F 052.1e R3.C



AMER90C-36250CAZ



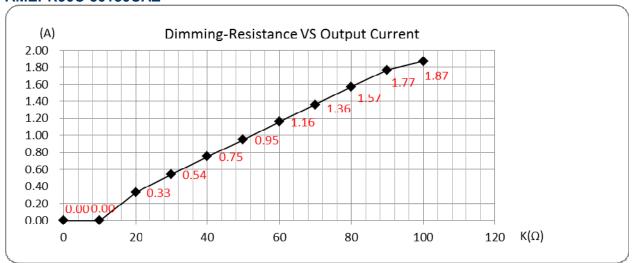


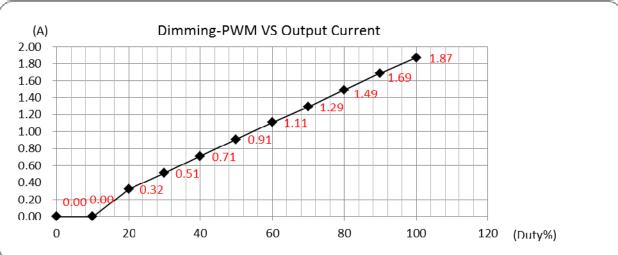


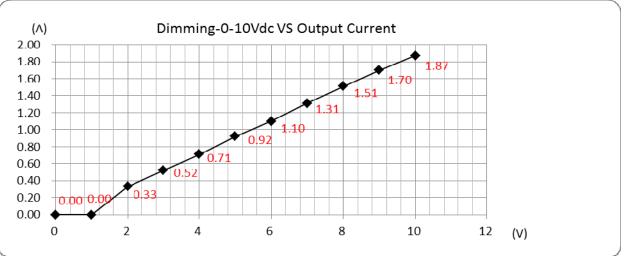
North America only

up to 3.75A | AC-DC / DC-DC | LED Driver / Converter

AMEPR90C-50180CAZ







NOTE: 1. Datasheets are updated as needed and as such, specifications are subject to change without notice. Once printed or downloaded, datasheets are no longer controlled by Aimtec; refer to www.aimtec.com for the most current product specifications. 2. Product labels shown, including safety agency certifications on labels, may vary based on the date manufactured. 3. Mechanical drawings and specifications are for reference only. 4. All specifications are measured at an ambient temperature of 25°C, humidity<75%, nominal input voltage and at rated output load unless otherwise specified. 5. Aimtec may not have conducted destructive testing or chemical analysis on all internal components and chemicals at the time of publishing this document. CAS numbers and other limited information are considered proprietary and may not be available for release. 6. This product is not designed for use in critical life support systems, equipment used in hazardous environments, nuclear control systems or other such applications which necessitate specific safety and regulatory standards other the ones listed in this datasheet. 7. Warranty is in accordance with Aimtec's standard Terms of Sale available at www.aimtec.com.