

Models

up to 5A AC-DC / DC-DC LED Driver / Converter



FEATURES:

- AC-DC Constant Current or Constant Voltage LED Driver
- Input range 90-305VAC/47-440Hz
- High Efficiency up to 88%
- Operating temperature -40 to 85°C
- Dimmable via resistive / 0-10Vdc / PWM
- 5 Years Limited Warranty

- Over Temperature Protection
- Over Current Protection
- Waterproof Case rated IP68

🦉 (F

- Power Factor Correction
- Short Circuit Protection

Single output	ingle output						C					
Model	Max Output	Output Voltage	Output Current			Mode of Operation	Efficiency (%)					
	Power (W)①	Range (V)③	(A) ³	Voltage (VAC/Hz)	Voltage (VDC)		115 VAC	230 VAC	277 VAC			
AMER120C-50250AZ	125	26 50	0-2.5	90-305/47-440	120 420	Constant Current	87	88	86			
AWENT200-30230AZ	125	36-50	0-2.5	90-305/47-440	90-303/47-440	90-305/47-440	90-305/47-440 130-430	130-430	Constant Voltage ²	87	88	88
	122.4	24.26	0.2.4	00 205/47 440	120 420	Constant Current	87	88	88			
AMER120C-36340AZ	122.4	24-36	0-3.4	90-305/47-440	130-430	Constant Voltage ²	87	88	88			
	400	40.04	0.5	00 005/47 440	130-430	Constant Current	85	86	87			
AMER120C-24500AZ	120	12-24	0-5	90-305/47-440		Constant Voltage ²	86	86	87			

^① Exceeding the maximum output power will permanently damage the converter.

⁽²⁾ The dimming feature is not supported when units are used in Constant Voltage mode only.

^③ In constant current mode output current is maximum shown, in constant voltage mode output voltage is the maximum shown. All models can be ordered with optional North American colour input wires. (add "-NA" to part number when ordering)

NOTE: Aimtec limited warranty of 5 years is valid based on product operation at datasheet specifications at ambient temperature of 25°C, humidity<75%, nominal input voltage (115/230/277VAC) and at rated output load unless otherwise specified. See

http://www.aimtec.com/terms-sale

AMER120C-AZ's AC/DC LED drivers have electrical safeguards designed within to protect it from conventional electrical abnormalities with the levels listed in the safety table. Applications for use within rural agricultural, heavy industrial, and other areas or regions which are prone to 'dirty' electrical conditions which would subject any of the above models to excessive voltages surges or spikes, may damage or cause early life failure of product. In this case consideration should be made by the end user to ensure that adequate line or mains surge suppression is installed in front of Aimtec device to ensure the longevity of the products. Failure to identify excessive line surges violations prior to installation may damage sensitive equipment permanently.

Input Specifications

Parameters	Conditions	Typical	Maximum	Units
	115 VAC		1800	mA
Current (full load)	230 VAC		800	mA
	277 VAC		700	mA
	115 VAC		45	А
Inrush current <2ms (cold start)	230 VAC		60	А
	277 VAC		70	А
Lookago ourrant	I/O		0.25	mA
eakage current	I/FG, O/FG		3.5	mA
	115 VAC	0.98		
Power factor	230 VAC	0.94		
	277 VAC	0.92		
External fuse	Recommended slow blow type	3		А
Start-up time		900		ms



Series AMER120C-AZ

up to 5A AC-DC / DC-DC LED Driver / Converter

Output Specifications

Parameters	Conditions	Typical	Maximum	Units
Current accuracy		±3		%
Line regulation	(LL-HL)	±2		%
Load regulation	0-100% load	±3		%
Ripple & Noise*		150		mV p-p
Hold-up time		80		ms
Current adjustment range		100-10		%
PWM dimming frequency		100-3,000		Hz
Analogue dimming		0-10		V

^④ Ripple and Noise are measured at 20MHz bandwidth by using a 0.1µF (M/C) or (C/C) and 47µF (E/C) parallel capacitor.

Isolation Specifications

Parameters		Conditions	Typical	Rated	Units
	I/O	3sec		3750	VAC
Tested voltage	I/FG			2000	VAC
	O/FG			500	VAC
Isolation resistan	ice	500VDC	>1000		MΩ

General Specifications

Parameters	Conditions	Typical	Maximum	Units				
Switching frequency			125	KHz				
Over current protection		≥105		%				
Over voltage protection		≧105		%				
Short circuit protection		Auto recovery						
Over temperature protection	Detect transformer temperature	125		°C				
Operating temperature	With derating over 55 °C	Refer to model application		°C				
Maximum case temperature			100	°C				
Storage temperature		-40 to +95		°C				
Temperature coefficient		±0.02		% / °C				
Cooling	Free air convection							
Humidity	Non condensing	20~95		% RH				
Case material	Aluminum							
Potting	Epoxy (IP68 rated)							
Wires	UL1015 18AWG Input & 14AWG output *20CM							
Weight 900				g				
Dimensions $(L \times H \times W)$	imensions (LXHXW) 181.00 x 59.00 x 47.00 mm (7.13 x 2.32 x 1.85 inches)							
MTBF	/TBF >400,000 hrs (MIL-HDBK-217F at t=+25°C)							

Safety Specifications

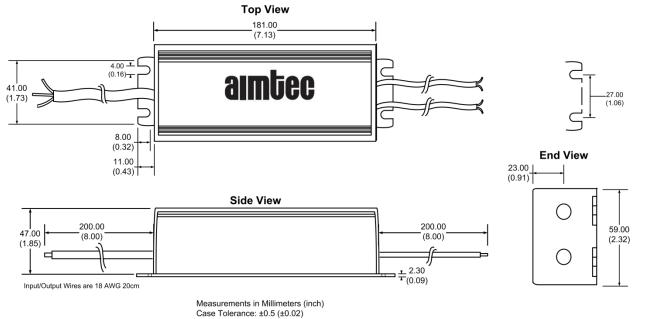
Parameters						
	Meets UL8750, UL60950-1, EN55022, class B, EN60529(IP68), EN61347-1, EN61347-2-13					
	Information Technology Equipment	EN55022 Class B				
	Harmonic Current Emissions	IEC/EN 61000-3-2, Class C				
	Voltage fluctuations and flicker	IEC/EN 61000-3-3, (EN60555-3)				
	Electrostatic Discharge Immunity	IEC 61000-4-2 Level 3				
Standards	RF, Electromagnetic Field Immunity	IEC 61000-4-3 Level 2				
	Electrical Fast Transient / Burst Immunity	IEC 61000-4-4 Level 2				
	Surge Immunity	IEC 61000-4-5 Level 3				
	RF, Conducted Disturbance Immunity	IEC 61000-4-6 Level 2				
	Power frequency Magnetic Field Immunity	IEC 61000-4-8 Level 1				
	Voltage dips, Short Interruptions Immunity	IEC 61000-4-11				



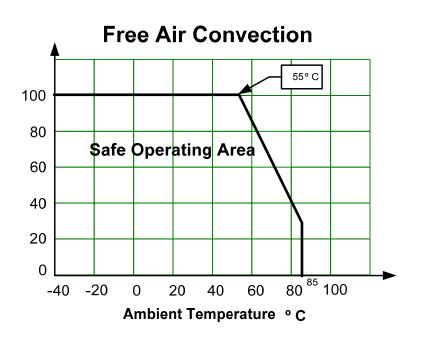
Series AMER120C-AZ

up to 5A AC-DC / DC-DC LED Driver / Converter

Dimensions

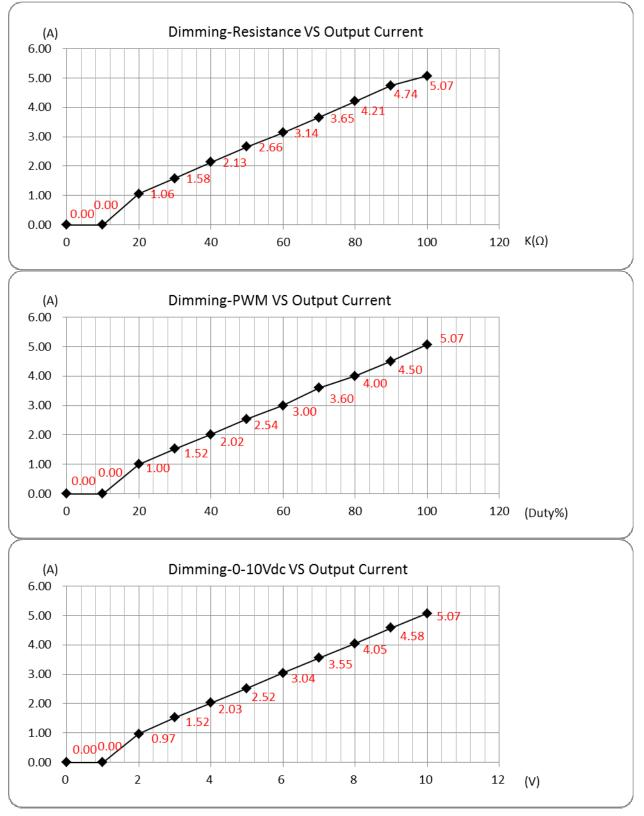


Derating



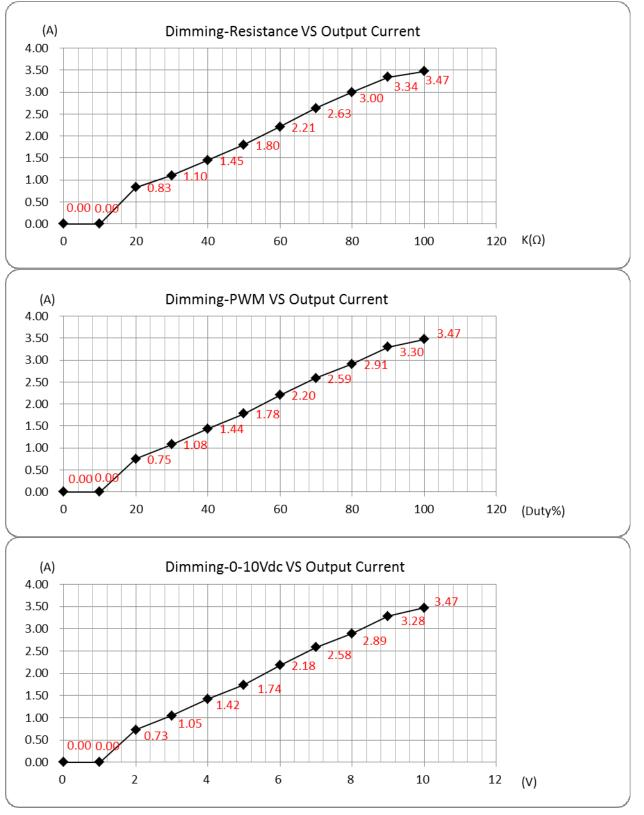


Dimming Performance AMER120C-24500AZ





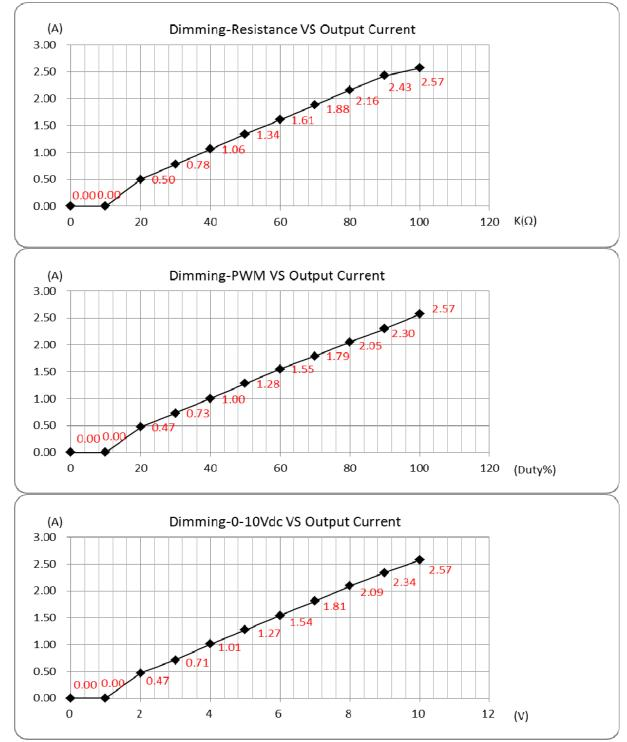
AMER120C-36340AZ





up to 5A AC-DC / DC-DC LED Driver / Converter

AMER120C-50250AZ



NOTE: 1. Datasheets are updated as needed and as such, specifications are subject to change without notice. Once printed or downloaded, datasheets are no longer controlled by Aimtec; refer to www.aimtec.com for the most current product specifications. **2.** Product labels shown, including safety agency certifications on labels, may vary based on the date manufactured. **3.** Mechanical drawings and specifications are for reference only. **4.** All specifications are measured at an ambient temperature of 25°C, humidity<75%, nominal input voltage and at rated output load unless otherwise specified. **5.** Aimtec may not have conducted destructive testing or chemical analysis on all internal components and chemicals at the time of publishing this document. CAS numbers and other limited information are considered proprietary and may not be available for release. **6.** This product is not designed for use in critical life support systems, equipment used in hazardous environments, nuclear control systems or other such applications which necessitate specific safety and regulatory standards other the ones listed in this datasheet. **7.** Warranty is in accordance with Aimtec's standard Terms of Sale available at www.aimtec.com.

Tel: +1 514 620 2722

Toll free: + 1 888 9 AIMTEC (924 6832)