

Models

Single output

# up to 2.5A AC-DC / DC-DC | LED Driver / Converter

# CE MARK

#### FEATURES:

- AC-DC Constant Current or Constant Voltage LED Driver
- Input range 90-305VAC/47-440Hz
- High efficiency up to 83%
- Operating temperature -40 to 85°C
- Dimmable via resistive / 0-10Vdc / PWM
- 5 Years Limited Warranty

- Over temperature protection
- Over current protection
- Waterproof case rated IP68
- Power Factor Correction
- Short circuit protection



Model	Max Output Output Voltage Output Input		Input	Mode of Operation	Efficiency (%)				
Moder	Power (W) <sup>①</sup>	Range (V) <sup>③</sup>	(A) <sup>3</sup>	(VAC/Hz)	Voltage (VDC)		115 vac	230 VAC	277 VAC
	05	00 50	0.7	00 005/47 440	400,400	Constant Current	83	83	83
AMEPR30C-5070AZ	35	36-50	0.7	90-305/47-440	130-430	Constant Voltage <sup>(2)</sup>	83	83	83
	00.7	00.40	0.04	00 005/47 440	) 130-430	Constant Current	83	83	83
AMEPR30C-4864AZ	30.7	36-48	0.64	90-305/47-440		Constant Voltage <sup>②</sup>	83	83	83
	00	04.00		00 005/47 440	400 400	Constant Current	83	83	83
AMEPR30C-36100AZ	36	24-36	1	90-305/47-440	130-430	Constant Voltage <sup>②</sup>	83	83	83
	00.0	10.04		00 005/47 440	305/47-440 130-430	Constant Current	82	82	82
AMEPR30C-24140AZ	33.6	12-24	1.4	90-305/47-440		Constant Voltage <sup>②</sup>	82	82	82
	20	F 40	0.5		400 400	Constant Current	80	80	80
AMEPR30C-12250AZ	30	5-12	2.5	90-305/47-440	130-430	Constant Voltage <sup>(2)</sup>	80	80	80

 $^{(1)}$  Exceeding the maximum output power will permanently damage the converter.

<sup>(2)</sup> In constant current mode output current is maximum shown, in constant voltage mode output voltage is the maximum shown. All models can be ordered with optional North American colour input wires (black (L), white (N), green (GND)). Add "–NA" to part number when ordering.

NOTE: Aimtec limited warranty of 5 years is valid based on product operation at datasheet specifications at ambient temperature of 25°C, humidity<75%, nominal input voltage (115/230/277VAC) and at rated output load unless otherwise specified. See http://www.aimtec.com/terms-sale

AMEPR30C-AZ's AC/DC LED drivers have electrical safeguards designed within to protect it from conventional electrical abnormalities with the levels listed in the safety table. Applications for use within rural agricultural, heavy industrial, and other areas or regions which are prone to 'dirty' electrical conditions which would subject any of the above models to excessive voltages surges or spikes, may damage or cause early life failure of product. In this case consideration should be made by the end user to ensure that adequate line or mains surge suppression is installed in front of Aimtec device to ensure the longevity of the products. Failure to identify excessive line surges violations prior to installation may damage sensitive equipment permanently.

# Input Specifications

Parameters	Conditions	Typical	Maximum	Units
	115 VAC		430	mA
Current (full load)	230 VAC		250	mA
	277 VAC		210	mA
	115 VAC		25	А
Inrush current <2ms (cold start)	230 VAC		40	А
	277 VAC		55	А
Lookago ourrent	I/O		0.25	mA
Leakage current	I/FG, O/FG		3.5	mA
Power factor	115 VAC	0.96		
	230 VAC	0.90		
	277 VAC	0.85		
External fuse	Recommended slow blow type	1		А
Start-up time		450		ms



up to 2.5A | AC-DC / DC-DC | LED Driver / Converter

#### **Output Specifications**

Parameters	Conditions	Typical	Maximum	Units
Current accuracy		±3		%
Line regulation	(LL-HL)	±2		%
Load regulation	0-100% load	±3		%
Ripple & Noise*		100		mV p-p
Hold-up time		50		ms
Current adjustment range		100-10		%

\*Ripple and Noise are measured at 20MHz bandwidth by using a 0.1µF (M/C) or (C/C) and 47µF (E/C) parallel capacitor.

#### **Isolation Specifications**

Parame	eters	Conditions	Typical	Rated	Units
	I/O	3sec		3750	VAC
Tested voltage	I/FG			2000	VAC
	O/FG			500	VAC
Isolation Resistar	ice	500VDC	>1000		MΩ

# **General Specifications**

Parameters	Conditions		Typical	Maximum	Units
Switching frequency			130		KHz
	AMEPR30C-5070AZ			0.77	
	AMEPR30C-4864AZ			0.68	
Over current protection	AMEPR30C-36100AZ			1.04	А
	AMEPR30C-24140AZ			1.45	
	AMEPR30C-12250AZ			2.55	
Over voltage protection	Refer to	o Cons	stant Current vs. Constant Voltage Mode cu	rve	
Short circuit protection	Auto recovery				
Over temperature protection	Detect case temperature		125°C		°C
Operating temperature	With derating over °C		Refer to model application		°C
Maximum case temperature				100	°C
Storage temperature			-40 to +95		°C
Temperature coefficient			±0.02		% / °C
Cooling	Free air convection				
Humidity	Non condensing		20~95		% RH
Case material	Plastic				
Potting	Epoxy (IP68 rated)				
Wires	UL1015 18AWG * 20CM				
Weight	530				g
Dimensions	137.33 x 60 x 40.50 mm (5.41 x 2.36 x 1.59 inches)				
MTBF	>400,000 hrs (MIL-HDBK-217F at t=+25°C)				

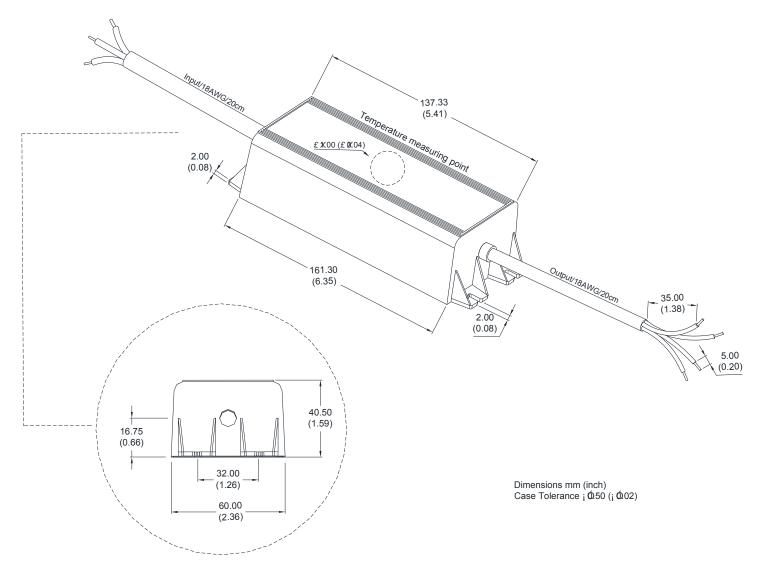
# **Safety Specifications**

Parameters					
Agency approvals	cULus, CE				
	UL8750, UL60950-1, EN55022, class B, EN60529(IP68), EN61347-1, EN61347-2-13				
	Information Technology Equipment	EN55022 Class B			
	Harmonic Current Emissions	IEC/EN 61000-3-2, Class C			
	Voltage fluctuations and flicker	IEC/EN 61000-3-3, (EN60555-3)			
Standards	Electrostatic Discharge Immunity	IEC 61000-4-2 Level 3			
	RF, Electromagnetic Field Immunity	IEC 61000-4-3 Level 2			
	Electrical Fast Transient / Burst Immunity	IEC 61000-4-4 Level 2			
	Surge Immunity	IEC 61000-4-5 Level 3			
	RF, Conducted Disturbance Immunity	IEC 61000-4-6 Level 2			
	Power frequency Magnetic Field Immunity	IEC 61000-4-8 Level 1			
	Voltage dips, Short Interruptions Immunity	IEC 61000-4-11			



up to 2.5A | AC-DC / DC-DC | LED Driver / Converter

# **Dimensions**



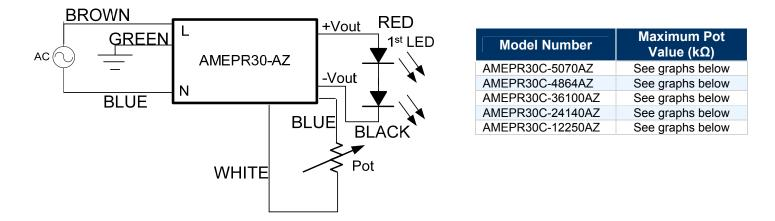
# Wire connection:

Wire	Connection		
Brown	AC L		
Blue	AC N		
Green	Ground		
Red	+V output		
Black	-V Output		
Blue (Dimming)	+ Vs dimming		
White (Dimming)	-Vs dimming		

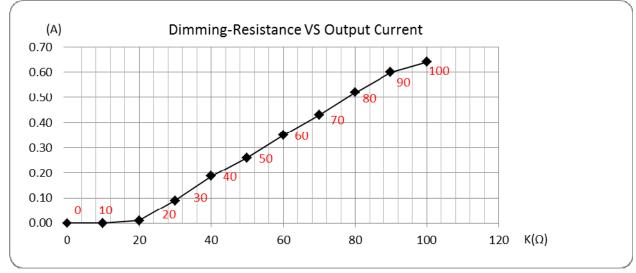


# up to 2.5A AC-DC / DC-DC | LED Driver / Converter

# Analog (Resistive) Dimming Application Circuit

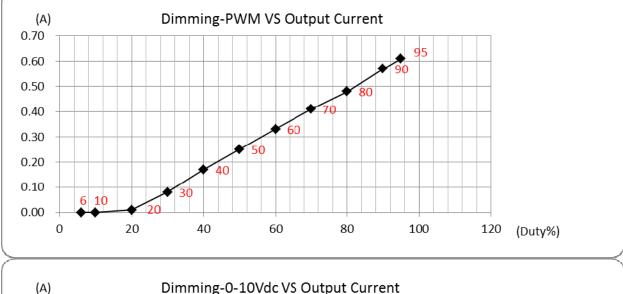


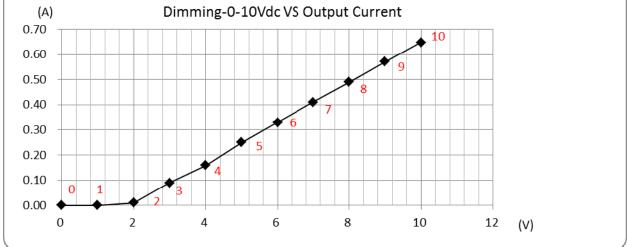
# Dimming Performance Graphs AMEPR30C-4864AZ



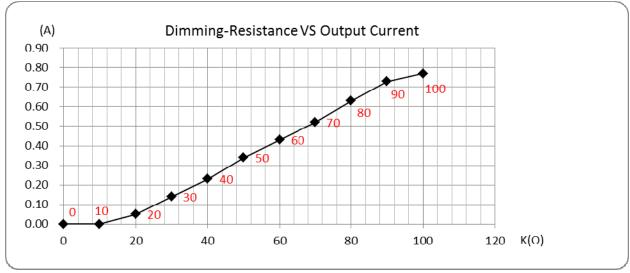


up to 2.5A AC-DC / DC-DC LED Driver / Converter



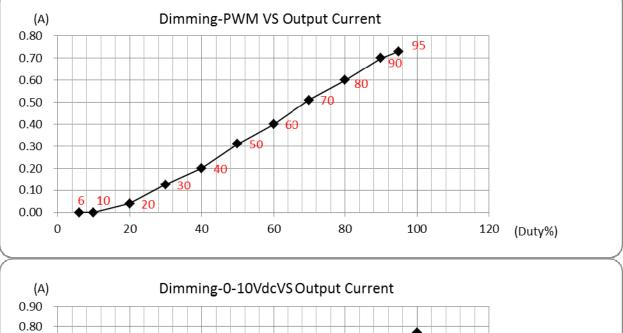


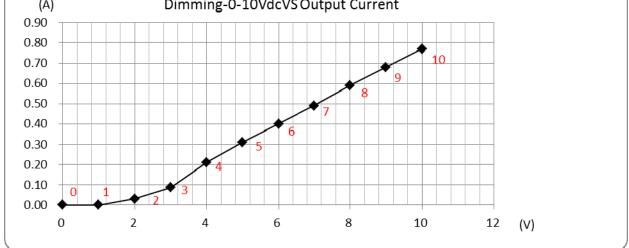
# AMEPR30C-5070AZ



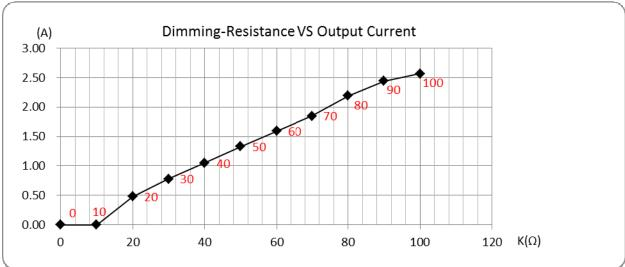


up to 2.5A AC-DC / DC-DC LED Driver / Converter





# AMEPR30C-12250AZ

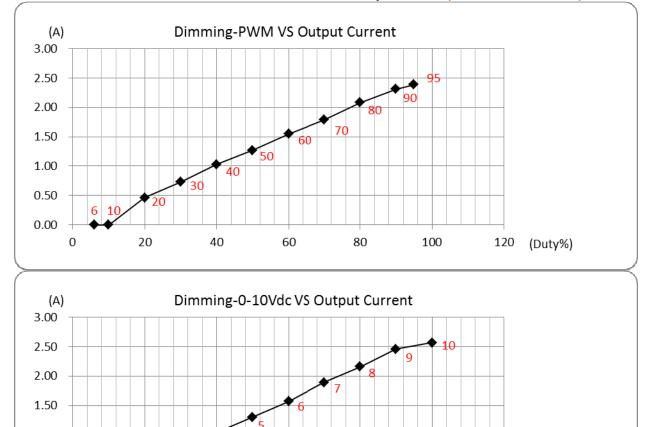


#### www.aimtec.com

Tel: +1 514 620 2722



up to 2.5A AC-DC / DC-DC | LED Driver / Converter



Λ

4

6

8

10

12

(V)

2

2

# AMEPR30C-24140AZ

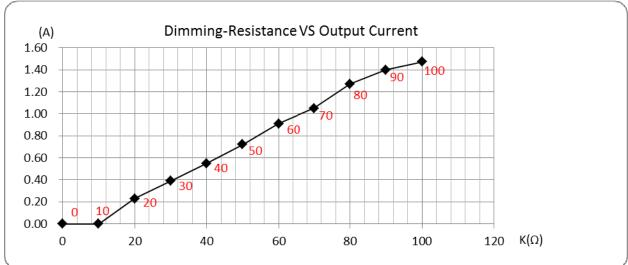
1.00

0.50

0.00

0 1

0



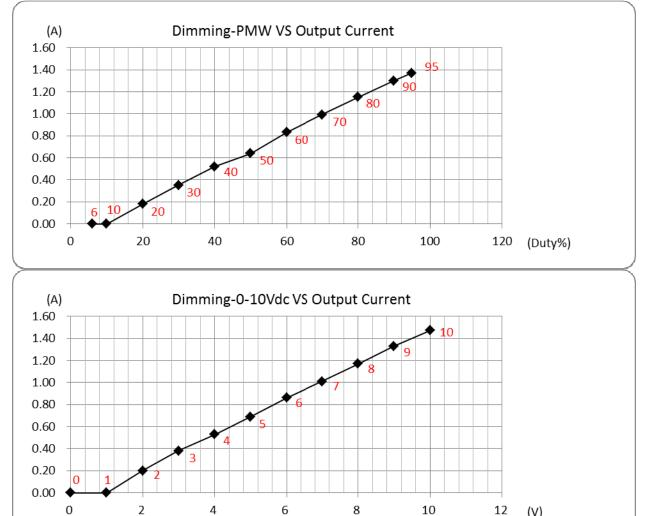
#### www.aimtec.com

Tel: +1 514 620 2722

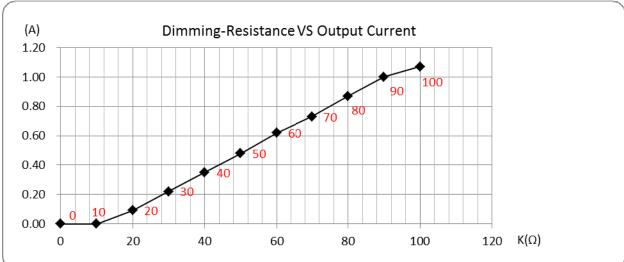


up to 2.5A | AC-DC / DC-DC | LED Driver / Converter

(V)

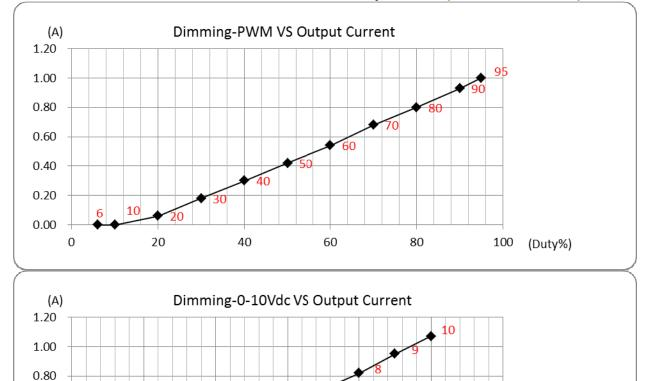


# AMEPR30C-36100AZ





up to 2.5A AC-DC / DC-DC LED Driver / Converter



6

8

10

12

(V)

# Derating

0.60

0.40

0.20

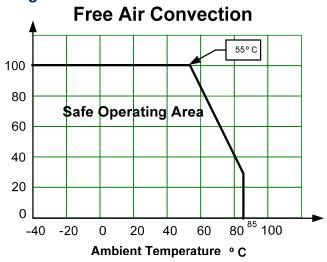
0.00

1

2

0

0

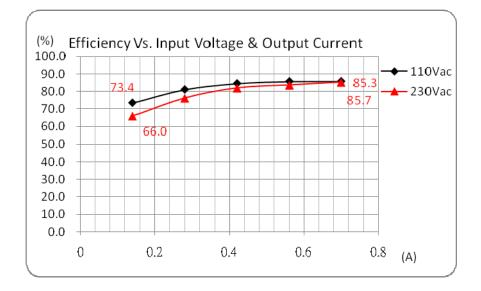


4

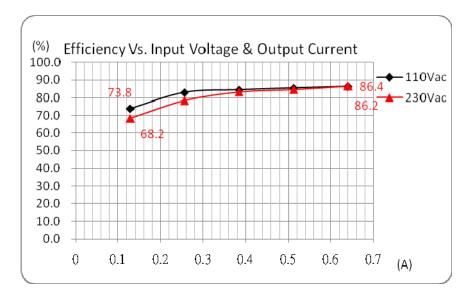


up to 2.5A | AC-DC / DC-DC | LED Driver / Converter

# Efficiency Vs. Input Voltage & Output Current (Constant current load) AMEPR30C-5070AZ



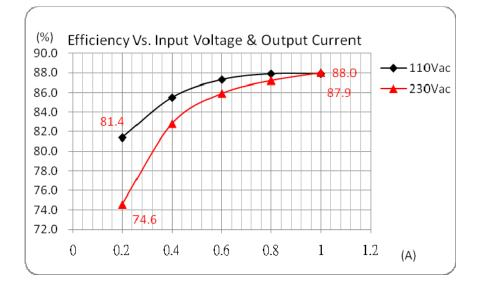
# AMEPR30C-4864AZ



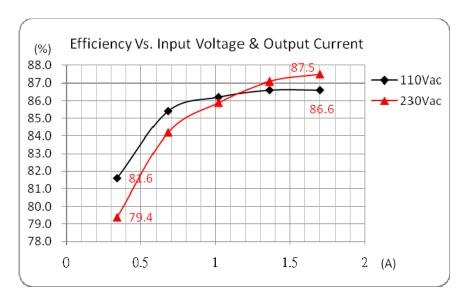


Series AMEPR30C-AZ up to 2.5A | AC-DC / DC-DC | LED Driver / Converter

AMEPR30C-36100AZ



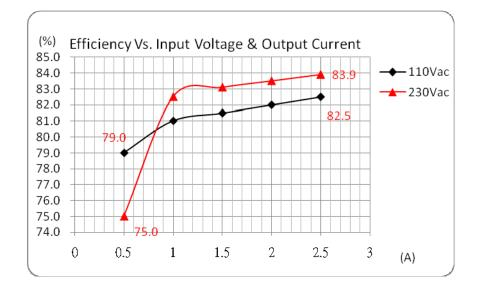
# AMEPR30C-24140AZ





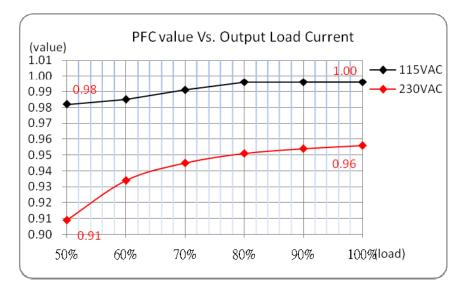
# up to 2.5A AC-DC / DC-DC | LED Driver / Converter

### AMEPR30C-12250AZ



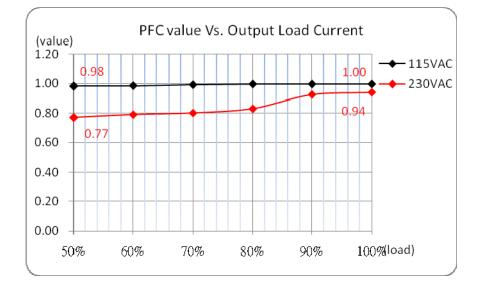
# PFC Value vs. Output Load Current (constant current mode)

# AMEPR30C-5070AZ

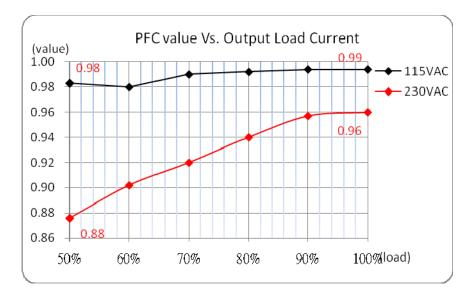




# AMEPR30C-4864AZ

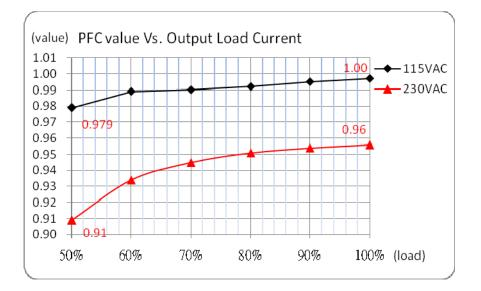


# AMEPR30C-36100AZ

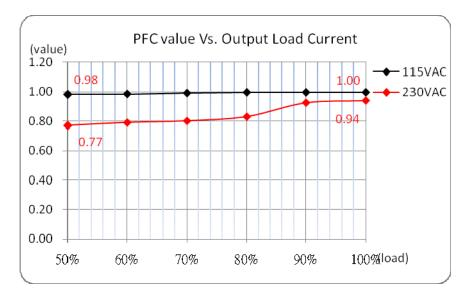




# AMEPR30C-24140AZ



# AMEPR30C-12250AZ

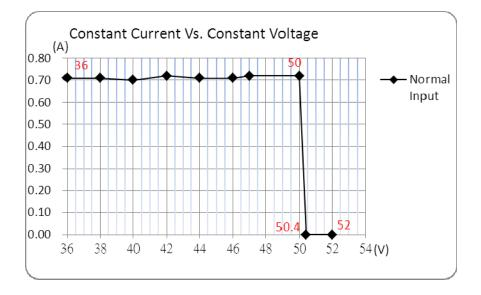




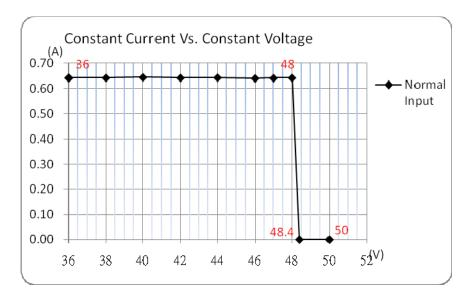
up to 2.5A | AC-DC / DC-DC | LED Driver / Converter

# **Constant Current vs. Constant Voltage Mode**

# AMEPR30C-5070AZ

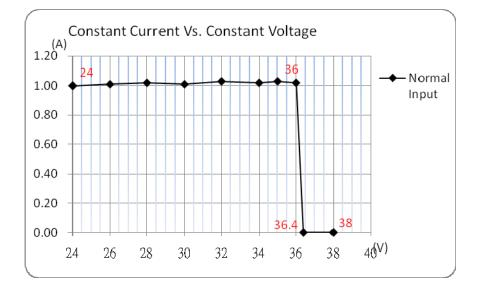


# AMEPR30C-4864AZ

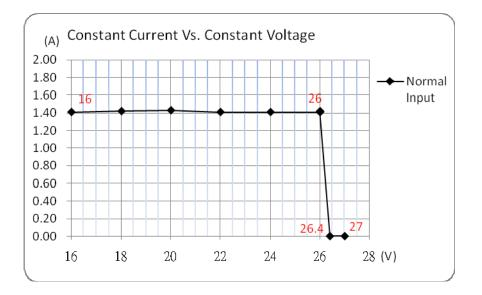




# AMEPR30C-36100AZ



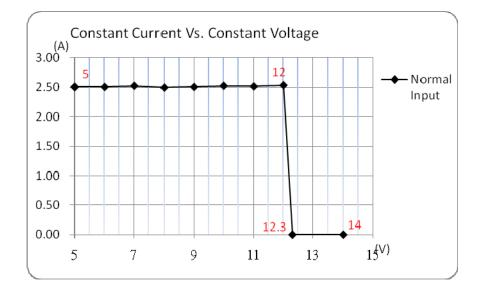
# AMEPR30C-24140AZ





# up to 2.5A AC-DC / DC-DC | LED Driver / Converter

#### AMEPR30C-12250AZ



**NOTE: 1.** Datasheets are updated as needed and as such, specifications are subject to change without notice. Once printed or downloaded, datasheets are no longer controlled by Aimtec; refer to www.aimtec.com for the most current product specifications. **2.** Product labels shown, including safety agency certifications on labels, may vary based on the date manufactured. **3.** Mechanical drawings and specifications are for reference only. **4.** All specifications are measured at an ambient temperature of 25°C, humidity<75%, nominal input voltage and at rated output load unless otherwise specified. **5.** Aimtec may not have conducted destructive testing or chemical analysis on all internal components and chemicals at the time of publishing this document. CAS numbers and other limited information are considered proprietary and may not be available for release. **6.** This product is not designed for use in critical life support systems, equipment used in hazardous environments, nuclear control systems or other such applications which necessitate specific safety and regulatory standards other the ones listed in this datasheet. **7.** Warranty is in accordance with Aimtec's standard Terms of Sale available at www.aimtec.com.