

## Series AM5TW-RVZ 5 Watt | DC-DC Converter

aimbec AMSTW-24055-RVZ 1239	
-	
T	

## FEATURES:

- Wide Input Range (4:1)
- 24 Pin DIP Package
- Metal package
- High efficiency up to 82%
- Operating temperature -40°C to + 85°C
- Input / Output isolation 1500 VDC
- Pin compatible with multiple manufacturers
- Continuous short circuit protection



Single output					RoHS
Model	Input Voltage (V)	Output Voltage (V)	Output Current max (mA)	Capacitive load, max (µF)	Efficiency (%)
AM5TW-2403S-RVZ	9-36	3.3	1200	2200	70
AM5TW-2405S-RVZ	9-36	5	1000	1000	73
AM5TW-2412S-RVZ	9-36	12	416	470	74
AM5TW-2415S-RVZ	9-36	15	333	330	74
AM5TW-4803S-RVZ	18-72	3.3	1200	2200	68
AM5TW-4805S-RVZ	18-72	5	1000	1000	73
AM5TW-4812S-RVZ	18-72	12	416	470	74
AM5TW-4815S-RVZ	18-72	15	333	330	76

## Models Dual output

Models

Model	Input Voltage (V)	Output Voltage (V)	Output Current max (mA)	Capacitive load, max (µF)	Efficiency (%)
AM5TW-2405D-RVZ	9-36	±5	±500	±470	77
AM5TW-2412D-RVZ	9-36	±12	±208	±100	82
AM5TW-2415D-RVZ	9-36	±15	±166	±68	82
AM5TW-4805D-RVZ	18-72	±5	±500	±470	72
AM5TW-4812D-RVZ	18-72	±12	±208	±100	75
AM5TW-4815D-RVZ	18-72	±15	±166	±68	75

## **Input Specifications**

Parameters	Nominal	Typical	Maximum	Units
Veltage Bange	24	9-36		VDC
Voltage Range	48	18-72		
Filter	$\pi$ (Pi) Network			
Start up time		20		Ms
Peak Input Voltage time		15		Ms
Absolute Max Rating	24 Vin	-0.7-40		VDC

## **Isolation Specifications**

Parameters	Conditions	Typical	Rated	Units
Tested I/O voltage	3 sec		1500	VDC
Resistance		> 1000		MOhm
Capacitance		60		pF

## **Output Specifications**

Parameters	Conditions	Typical	Maximum	Units		
Voltage Balance	Balanced Load	±1		%		
Voltage accuracy		±1		%		
Short circuit protection		Continuous				
Short circuit restart		Auto Recovery				
Line voltage regulation		±0.5		%		
Load voltage regulation		±0.5		%		
Temperature coefficient		±0.02		%/°C		
Ripple & Noise*	At 20MHz Bandwidth	60		mV p-p		

\* In order to achieve ripple and noise specification, a 100µF capacitor is required to be connected to the output of the converter

F 051e R13.C

# **aimtec**

## Series AM5TW-RVZ

## 5 Watt | DC-DC Converter

## **General Specifications**

Parameters	Conditions	Typical	Maximum	Units
Switching frequency	100% load	100-400		KHz
Operating temperature	Full Load (see derating chart)	-4(	0 to +85	°C
Storage temperature		-40	to +125	°C
Max Case temperature			100	°C
Cooling	Free air convection			
Humidity			95	%
Case material	Nickel coated copper			
Weight		12.16		g
Dimensions(L x W x H)	Tolerance ±0.5 mm or ±0.02 inches 1.25 x 0.8 x 0.4 inches 31.75 x 20.32 x 10.16 mm			
MTBF	>2,200,000 hrs (MIL-HDBK -217F, Ground Benign, t=+25°C)			

## **Safety Specifications**

Parameters	
Standards	Designed to meet IEC 60950-1

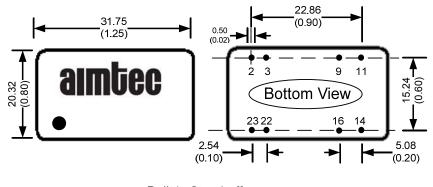
NOTE: All specifications in this datasheet are measured at an ambient temperature of 25°C, humidity<75%, nominal input voltage and at rated output load unless otherwise specified.

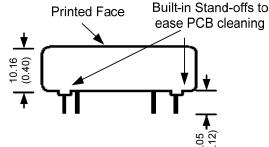
## **Pin Out Specifications**

Pin	1500 VDC			
	Single	Dual		
2	-V Input	-V Input		
3	-V Input	-V Input		
9	No pin	Common		
11	N.C.	-V Output		
14	+V Output	+V Output		
16	-V Output	Common		
22	+V Input	+V Input		
23	+V Input	+V Input		



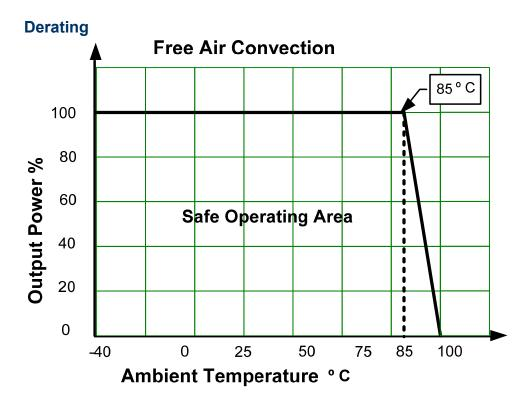
## Dimensions





All dimensions are typical: millimeters (inches) Pin Diameter:  $0.50 \pm 0.05 (0.02 \pm 0.002)$ Pin Pitch Tolerance:  $\pm 0.35 (\pm 0.014)$ Case Tolerence:  $\pm 0.5 (\pm 0.02)$ 

Series AM5TW-RVZ 5 Watt | DC-DC Converter



**NOTE: 1.** Datasheets are updated as needed and as such, specifications are subject to change without notice. Once printed or downloaded, datasheets are no longer controlled by Aimtec; refer to www.aimtec.com for the most current product specifications. **2.** Product labels shown, including safety agency certifications on labels, may vary based on the date manufactured. **3.** Mechanical drawings and specifications are for reference only. **4.** All specifications are measured at an ambient temperature of 25°C, humidity<75%, nominal input voltage and at rated output load unless otherwise specified. **5.** Aimtec may not have conducted destructive testing or chemical analysis on all internal components and chemicals at the time of publishing this document. CAS numbers and other limited information are considered proprietary and may not be available for release. **6.** This product is not designed for use in critical life support systems, equipment used in hazardous environments, nuclear control systems or other such applications which necessitate specific safety and regulatory standards other the ones listed in this datasheet. **7.** Warranty is in accordance with Aimtec's standard Terms of Sale available at www.aimtec.com.