

Industrial Power Supplies

TIS Series, 50–600 Watt

Features

- Switch mode power supplies for DIN-rail mount
- 6 power ranges with 2, 3, 6, 12, 20 and 24 A output current (24 VDC models)
- Selectable 115/230 VAC input
- Very low ripple and noise
- EMI complies with EN 61000-6-3 and EN 61000-6-4
- Operating temp. range –25°C to +70°C
- For system operation available with built-in functions:
 - RED: Redundancy module for N+1 Systems with true current sharing
 - SIG: Signal module with AC-powerfail, power good signal and external On/Off control
 - UDS: DC-UPS module for uninterruptable battery backed-up power systems
- Worldwide safety approvals incl. class I, div. 2 location
- Easy snap-on mount on DIN-rails or chassis mount
- 3-year product warranty



The switching power supplies of the TIS series have been particularly designed for applications in industrial process control systems and with machine tools. Excellent specifications and high immunity against electrical disturbances guarantee reliable power for sensitive loads in rugged industrial environments. With the help of optional function modules specific requirements for system applications can be easily realized with a standard model. With the UDS module the power supplies can be extended to a perfect DC-UPS with automatic battery- backup. This function is very often required in applications where a time delayed shutdown of a system is necessary. To monitor and control the power supply a signal module can be installed. For parallel operation with active power sharing a redundancy option is available. This flexibility makes the TIS series power supplies a cost effective solution for many industrial applications.

Order Code	Input Voltage	Output Power	Output Voltage	Output Current
(includes terminal plugs)	nom.	max.	nom.	max.
TIS 50-112	115-240 VAC	50.14	12 VDC	3.5 A
TIS 50-124	universal input	50 W	24 VDC	2.0 A
TIS 75-112	115/000 \ // C		12 VDC	6.0 A
TIS 75-124	115/230 VAC	75 W	24 VDC	3.0 A
TIS 75-148	selectable		48 VDC	1.5 A
TIS 150-124	115/230 VAC	150.14	24 VDC	6.0 A
TIS 150-148	selectable	150 W	48 VDC	3.0 A
TIS 300-124	115/000 \/\.C		24 VDC	12.0 A
TIS 300-148	115/230 VAC	300 W	48 VDC	6.0 A
TIS 300-172	selectable		72 VDC	4.2 A
TIS 500-124-115	115 VAC	500 W	24 VDC	20.0 A
TIS 500-124-230	230 VAC	500 W	24 VDC	20.0 A
TIS 600-124	115/000 \/AC		24 VDC	24.0 A
TIS 600-148	115/230 VAC	600 W	48 VDC	12.0 A
TIS 600-172	selectable		72 VDC	8.5 A

TRACO[®] POWER

Industrial Power Supplies TIS Series 50–600 Watt

Input Specification	ons		
Input voltage range			
Input frequency			47 – 63 Hz
Input current at full loo	ad (typ.)	TIS 50: TIS 75: TIS 150: TIS 300: TIS 500: TIS 600:	6.0 A 4.3 A
Recommended circuit characteristic C or fuse, slow blow typ		TIS 50: TIS 75: TIS 150: TIS 300: TIS 500: TIS 600:	15.0 A 15.0 A
Output Specificc	itions		
Output voltage adj. ra	ange	12 VDC models: 24 VDC models: 48 VDC models: 72 VDC models:	24 – 28 VDC 48 – 52 VDC
Regulation	– Input variation – Load variation (10–90%)	TIS 50, TIS 75, TIS 150: TIS 300, TIS 500, TIS 600:	0.2 % 1.0 % 0.3 % (2.0 % in parallel operation)
Ripple and noise (20M	MHz bandwidth)		<50 mV pk-pk
Electronic short circuit protection			current limitation at 110 % typ. (constant current, automatic restart)
Over voltage protection	on, trigger point at		140 % typ. Vout nom.
Hold-up time		TIS 50 TIS 300: TIS 500: TIS 600:	min. 20 ms min. 40 ms

TRACO[®] **POWER**

Industrial Power Supplies TIS Series 50-600 Watt

General Specification	ns		
Temperature ranges	– Operating (ambient temp.) – Derating above 50°C (122°F) – Storage (non operating)		–25°C to +70°C 2 %/K −25°C to +85°C
Humidity (non condensing)			95 % rel. H max.
Pollution degree			2
Temperature coefficient			0.02 %/K
Switching frequency			80 kHz typ. (pulse width modulation)
Efficiency	TIS 5		85 % typ. 90 % typ. 90 % typ.
Isolation			according to IEC/EN 60950, UL 60950, UL 508
Reliability, calculated MTBF (MIL-HDBK-217F, at +25°C,			450'000 h / 420'000 h 420'000 h / 360'000 h 340'000 h / 300'000 h
Safety standards			IEC/EN 60950-1 (SELV, except 72 VDC models) UL/cUL 60950-1, UL 508, UL/cUL 1604
Safety approvals	– CB report – UL approvals – CSA certificate (UL 60950-1, CSA 609	950-1)	for IEC 60950 www.tracopower.com/products/tis-cb.pdf UL/cUL 60950, File e181381 UL/cUL 508, File e210002 UL/cUL 1604, File e213613 not for TIS 50 & 500 (Class I, Div. 2, Groups A, B, C and D hazardous locations) www.ul.com -> certifications www.tracopower.com/products/tis-csa.pdf
Electromagnetic compatibili	ty (EMC), Emissions – Conducted RI suppression on input – Radiated RI suppression		EN 61000-6-3 / EN 61000-6-4 EN 55011 class B, EN 55022 class B, FCC part 15, level B EN 55011 class A, EN 55022 class A, FCC part 15, level A
Electromagnetic compatibili	ty (EMC), Immunity – Electrostatic discharge (ESD) – Radiated RF field immunity – Electrical fast transient / burst immunity – Surge immunity – Immunity to conducted RF disturbances – Power frequency field immunity		EN 61000-6-2 IEC/EN 61000-4-2 4 kV/8 kV IEC/EN 61000-4-3 10 V/m IEC/EN 61000-4-4 2 kV IEC/EN 61000-4-5 2 kV/4 kV IEC/EN 61000-4-6 10 V IEC/EN 61000-4-8 30 A/m
Safety class			degree of electrical protection 1 (IEC 536)
Case protection			IP 20 (IEC 529)
Environment	– Vibration – Shock		IEC 60068-2-6; 1 gn, 200 sweeps, each axis IEC 60068-2-27; 15 gn, 11 ms, each axis
Enclosure material			aluminium (chassis) / zinc plated steel (cover)
Mounting (snap-on with self	locking spring)		for 35 mm DIN-rails as per EN 50022
Connection			detachable screw terminal block (plugs included) (TIS 600: fixed screw terminal block)

Instruction manual can be downloaded under: www.tracopower.com/products/tis-manual.pdf

All specifications valid at nominal input voltage, full load and +25 °C after warm-up time unless otherwise stated.

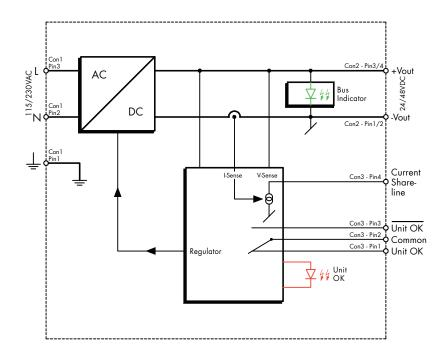


Power Supplies with Redundancy Function

With this option a parallel operation of up to 5 units is possible. Decoupling diodes and current share lines allow to build true N +1 redundant systems with active current sharing for all units. This function also includes an alarm relay to signal a single unit failure. This option is available for TIS 150 W, TIS 300 W and TIS 600 W models.

Please note: This option cannot be combined with other options.

Models				
Order Code	Input Voltage	Output Power	Output Voltage	Output Current
(includes terminal plugs)		max.	nom.	max.
TIS 150-124 RED	115/230 VAC	1.50.14	24 VDC	6.0 A
TIS 150-148 RED	selectable	150 W	48 VDC	3.0 A
TIS 300-124 RED	115/230 VAC	200.11/	24 VDC	12 A
TIS 300-148 RED	selectable	300 W	48 VDC	6.0 A
TIS 600-124 RED	115/230 VAC	(00))//	24 VDC	24 A
TIS 600-148 RED	selectable	600 W	48 VDC	12 A



Specifications

Rating per relay contact

60 VDC /0.36 A max.

Instruction manual for RED option can be downloaded under: http://www.tracopower.com/products/tis-red_manual.pdf



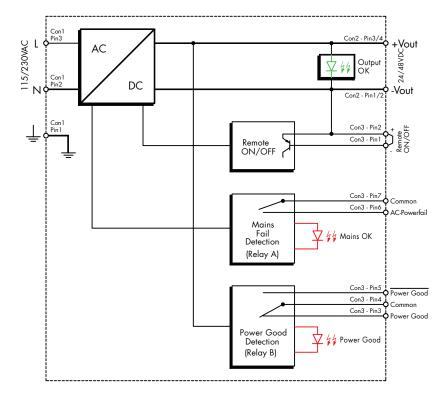
Power Supplies with Powerfail Functions

These models provide 3 functions required in many process control system applications:

- AC-Powerfail signal (relay contact)
- Power Good signal (relay contact)
- Remote On/Off

Models

Models				
Order Code	Input Voltage	Output Power	Output Voltage	Output Current
(includes terminal plugs)		max.	nom.	max.
TIS 150-124 SIG	115/230 VAC	150 W	24 VDC	6.0 A
TIS 150-148 SIG	selectable	130 10	48 VDC	3.0 A
TIS 300-124 SIG	115/230 VAC	300 W	24 VDC	12 A
TIS 300-148 SIG	selectable	300 **	48 VDC	6.0 A
TIS 600-124 SIG	115/230 VAC	600 W	24 VDC	24 A
TIS 600-148 SIG	selectable	000 W	48 VDC	12 A



Specifications

Power Good signal trigger point	models with 24 Vout: >22.8 VDC ±0.5 V relay B closed (pin 4 - pin 3 models with 48 Vout: >45.6 VDC ±1.0 V relay B closed (pin 4 - pin 3
AC-Powerfail signal	Vin <93 resp. <187 VAC relay A closed (pin 7 – pin 6)
Raiting per relay contact	60 VDC /0.36 A max.
Remote On/Off - On - Off - Off	short circuit con 3 pin 1 and pin 2 open circuit con 3 pin 1 and pin 2

Instruction manual for SIG option can be downloaded under: http://www.tracopower.com/products/tis-sig_manual.pdf



DC-UPS-System

Industrial Power Supplies TIS Series 50-600 Watt



In addition to the standard power supply function, these models include a professional battery management system to charge and monitor an external battery. In the event of a power failure the battery is switched automatically and without any interruption to the DC output. Once mains power is available again, the battery is switched off. The backup time is limited only by battery capacity and load. Charge current and voltage can be adjusted to values as required by battery type. Power fail and low battery alarm signals are available via two independent relay contacts. During normal operation the battery status is monitored by periodically loading the battery for a short time. If a cell resistance is high, there is a relay alarm is available. The battery is fully protected under any operational conditions. The power supply is short circuit protected even in battery backup operation but, for safety reasons, the battery should be fitted with a fast blow fuse. Battery mode can be activated by interconnecting pin 7 and 8.

Complete external battery packs (3.2 Ah or 7 Ah standard) with lead batteries and circuit breaker are available (see page 8).

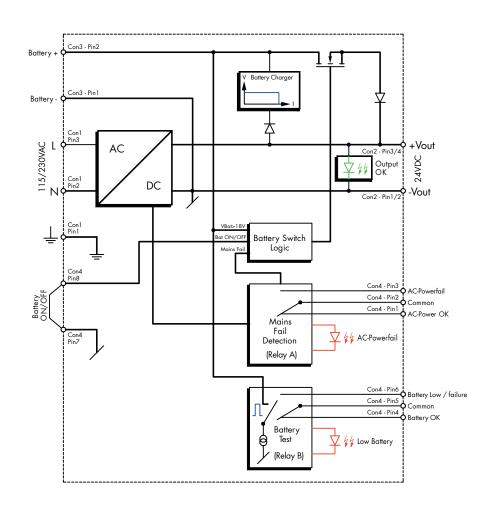
Models				
Order Code ¹⁾	Input Voltage	Output Power	Output Voltage	Output Current ²⁾
		max.	nom.	max.
TIS 300-124 UDS	115/230 VAC	300 W	24 VDC	12 A
	selectable			
TIS 600-124 UDS	115/230 VAC	600 W	24 VDC	24 A
	selectable			

1) Includes terminal plugs, does not include batteries

2) reduce max. output current by battery charging current



DC-UPS-System



Specifications			
Charging current (factor	y set)	TIS 300-124 UDS: TIS 600-124 UDS:	
Adjustment range of cha	irging current	TIS 300-124 UDS: TIS 600-124 UDS:	
Holding current for char	ged battery at voltage 27.3 VDC		<50 mA
Overload or short circuit	t during battery operation		system switches off
AC-Powerfail signal			Vin <93 or <187 VAC relay A closed (pin 2 - pin 3)
Low battery signal	– Battery voltage below 22 V – Raiting per relay contact		relay B closed (pin 5 – pin 6) 60 VDC /0.36 A max.
During battery charge o	peration output current reduction by	1.4 x battery charge cu	urrent

Instruction manual for UDS option can be downloaded under: http://www.tracopower.com/products/tis-uds_manual.pdf



Battery-Pack for DC-UPS Systems

The battery pack contains high quality, maintenance free lead-acid batteries with 3.2 Ah or 7.0 Ah capacity. The batteries are fixed together with a re-settable electronic fuse on a solid mounting frame. Together with power supply models TIS 300-124 UDS or TIS 600-124 UDS the battery pack provides a complete and reliable DC-UPS system.

Backup time depends on load current and battery capacity.

Models			
Order Code	Battery Voltage	Battery Capacity	Permissable Charge
		(25 °C, 20 h-rate)	Current max.
TIS 24-32AP	24 VDC	3.2 Ah	1.2 A
TIS 24-70AP	24 VDC	7.0 Ah	2.4 A

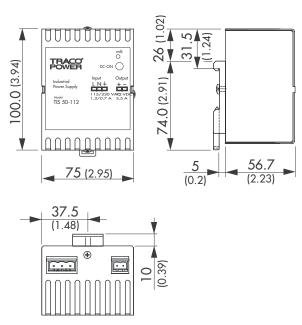
Specifications		
Max. charge voltage		27 – 27.6 VDC
Temperature coefficient		−36 mV/°C
Temperature range	– at charge operation – at load operation – Storage	−15°C to +50°C −20°C to +60°C −20°C to +60°C
Average lifetime on star	ndby operation at tA =20°C	4 – 5 years (Limited Warranty on Battery)
Cable length		1.0 m
Cable diameter		2.5 mm ² (AWG 12) 4.0 mm ² (AWG 11)
Weight		2.9 kg (6.4 lb) 4.1 kg (9.1 lb)
Recommended combine (power supplies)	itions	 TIS 300-124 UDS TIS 600-124 UDS

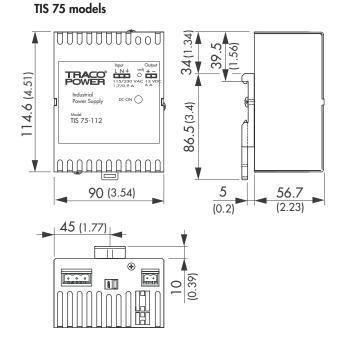


Industrial Power Supplies TIS Series 50-600 Watt

Case Dimensions

TIS 50 models

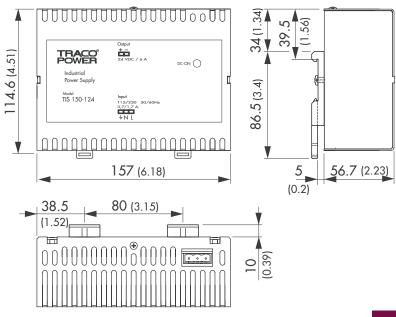




Weight: 0.48 kg (1.06 lb)

Weight: 0.41 kg (0.9 lb)

TIS 150 models



Weight: 0.80 kg (1.76 lb)

Connectors (Included in shipment)		
TIS PLUG-1 Connector Set for TIS 50/ 75/ 150		
TIS PLUG-1-RED Connector Set for TIS 150-1xx RED		

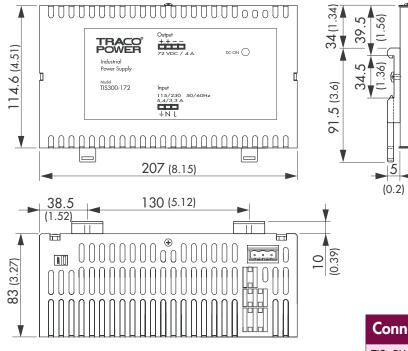
Dimensions in [mm], () = Inch Tolerances: $\pm 0.5 (\pm 0.02)$



Case Dimensions

Industrial Power Supplies TIS Series 50-600 Watt

TIS 300 models

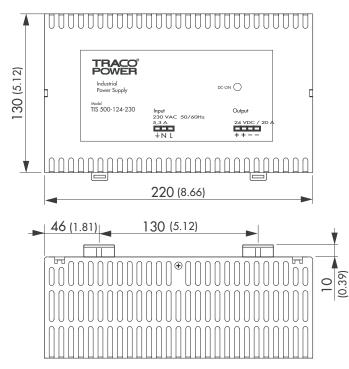


Weight: 1.4 kg (3.09 lb)

m m 5 83 (3.27) (0.2)

Connectors (Included in shipment)		
TIS PLUG-3 Connector Set for TIS 300		
TIS PLUG-3-RED Connector Set for TIS 300-1xx RED		
TIS PLUG-3-UDS Connector Set for TIS 300-1xx UDS		
TIS PLUG-5 Connector Set for TIS 500		

TIS 500 models



(2.6) 42 (7.

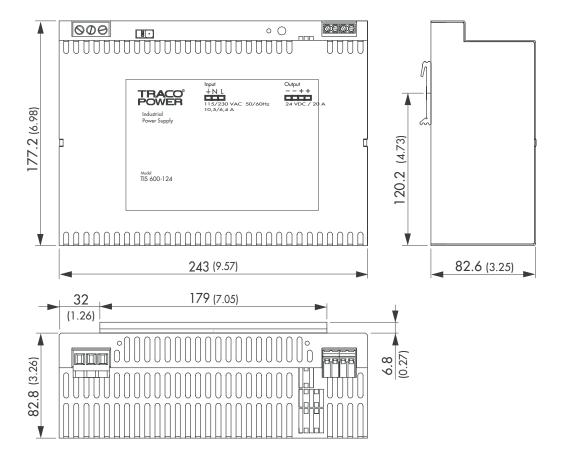
> Dimensions in [mm], () = Inch Tolerances: $\pm 0.5 (\pm 0.02)$

Weight: 1.9 kg (4.19 lb)



Outline Dimensions mm (inches)

TIS 600 models



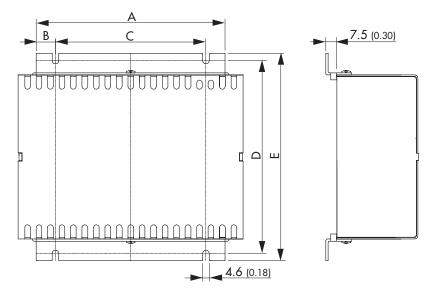
Weight: 2.0 kg (4.41 lb)

Connectors (Included in shipment)		
TIS PLUG-6-RED	Connector Set for TIS 600-1xx RED	
TIS PLUG-6-UDS	Connector Set for TIS 600-1xx UDS	



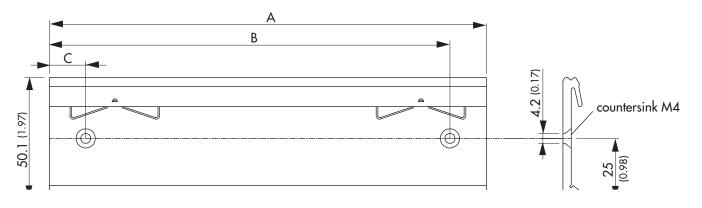
Optional Mounting Systems

Wall mounting kit



Models	Order code	Α	В	С	D	E
TIS 75	MK-75	37 (1.46)	14.5 (0.57)	_	134.5 (5.30)	150.5 (5.93)
TIS 150	MK-150	132 (5.20)	13.5 (0.53)	105 (4.13)	134.5 (5.30)	150.5 (5.93)
TIS 300	MK-300	132 (5.20)	13.5 (0.53)	105 (4.13)	134.5 (5.30)	150.5 (5.93)
TIS 500	MK-500	132 (5.20)	13.5 (0.53)	105 (4.13)	134.5 (5.30)	150.5 (5.93)
TIS 600	MK-600	190 (7.48)	37.5 (1.48)	115 (4.53)	197.0 (7.76)	207.0 (8.15)

Rugged DIN-Rail mounting kit



Models	Order code	Α	В	С
TIS 150	RMK-150	150 (5.91)	115 (4.53)	35 (1.38)
TIS 300	RMK-300	200 (7.87)	165 (6.50)	35 (1.38)
TIS 500	RMK-300	200 (7.87)	165 (6.50)	35 (1.38)
TIS 600	standard	180 (7.09)	165 (6.50)	15 (0.59)

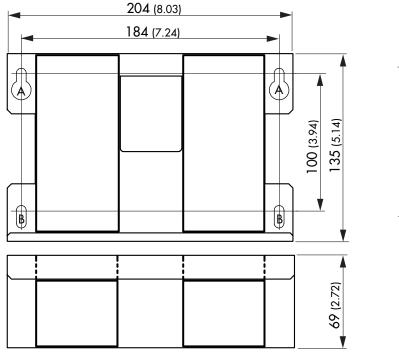
Dimensions in [mm], () = Inch Tolerances: $\pm 0.5 (\pm 0.02)$

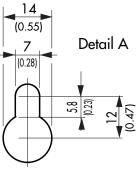


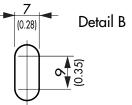
Industrial Power Supplies TIS Series 50-600 Watt

Outline Dimensions mm (inches)

TIS 24-32AP



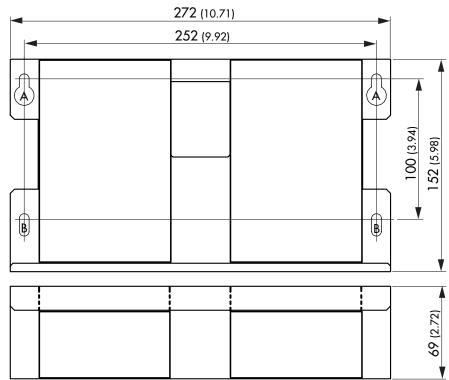




Weight (incl. batteries):

TIS 24-32AP	2.9 kg (6.4 lb)
TIS 24-70AP	4.1 kg (9.1 lb)

TIS 24-70AP



Dimensions in [mm], () = Inch Tolerances: $\pm 0.5 (\pm 0.02)$

Specifications can be changed without notice! Make sure you are using the latest documentation, downloadable at www.tracopower.com