

SERIES: SWI12-SC | DESCRIPTION: AC-DC POWER SUPPLY

FEATURES

- 12 W power
- universal input (90~264 Vac)
- single regulated 12~24 Vdc output
- short circuit, over current, and over voltage protections
- UL 60950 & UL 1310 safety approvals
- level VI efficiency



.....

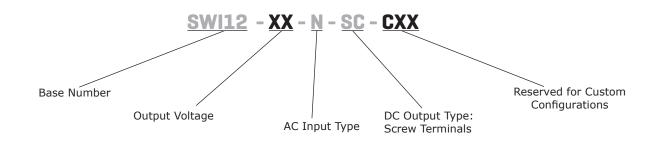
ROHS CULUS FC LPS

MODEL	output voltage	output current	output power	ripple and noise ¹	efficiency level
	(Vdc)	max (A)	max (W)	max (mVp-p)	
SWI12-12-N-SC	12	1	12	120	VI
SWI12-15-N-SC	15	0.8	12	150	VI
SWI12-24-N-SC	24	0.5	12	240	VI

Notes: 1. At full load, ≥100 Vac input, 20 MHz bandwidth oscilloscope, each output terminated with 10 µF aluminum electrolytic and 0.1 µF ceramic capacitors.

PART NUMBER KEY

.....



INPUT

parameter	conditions/description	min	typ	max	units
voltage		90		264	Vac
frequency		47		63	Hz
current	at full load			0.4	А
inrush current	at 115 Vac, full load, 25°C, cold start			30	А
leakage current				0.25	mA

OUTPUT

parameter	conditions/description	min	typ	max	units
line regulation			±5		%
load regulation	from 20% ~ 80% load		±10		%
start-up time	at 110 Vac/50 Hz, 80% load			2	S
hold-up time	at 110 Vac/50 Hz, 80% load	10			ms

PROTECTIONS

parameter	conditions/description	min	typ	max	units
short circuit protection	output terminal protected				
over current protection	automatic power decrease, auto recovery			200	%
over voltage protection	output shutdown				

SAFETY & COMPLIANCE

parameter	conditions/description	min	typ	max	units
isolation voltage	input to output at 10 mA for 2 seconds	3,000			Vac
isolation resistance	input to output at 500 Vdc	10			MΩ
safety approvals	UL/cUL (UL 60950, UL 1310), LPS				
EMI/EMC	FCC Part 15B Class B				
MTBF	as per Telcordia SR-332, Issue 2 at full load, 25°C	300,000			hrs
RoHS	2011/65/EU				

ENVIRONMENTAL

.....

parameter	conditions/description	min	typ	max	units
operating temperature		0		40	°C
storage temperature		-25		85	°C
operating humidity	non-condensing	10		95	%
storage humidity	non-condensing	10		95	%

.....

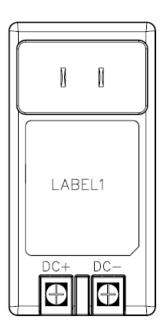
 \circ

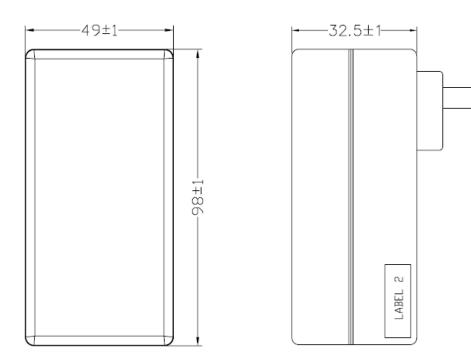
MECHANICAL

parameter	conditions/description	min	typ	max	units
dimensions	98 x 49 x 32.5				mm
input plug	US 2-pin				

MECHANICAL DRAWING

units: mm tolerance: ±1 mm





MAXIMUM RECOMMENDED CABLE LENGTH TO MAINTAIN ±5% OUTPUT VOLTAGE TOLERANCE						
MODEL NO.	CABLE GAUGE	MAX CABLE LENGTH				
SWI12-12-N-SC	18 AWG	7.5 m				
SWI12-12-N-SC	20 AWG	5.0 m				
SWI12-12-N-SC	22 AWG	3.0 m				
SWI12-12-N-SC	24 AWG	2.0 m				
SWI12-15-N-SC	18 AWG	8.5 m				
SWI12-15-N-SC	20 AWG	6.0 m				
SWI12-15-N-SC	22 AWG	5.0 m				
SWI12-15-N-SC	24 AWG	2.5 m				
SWI12-24-N-SC	18 AWG	15.5 m				
SWI12-24-N-SC	20 AWG	12 m				
SWI12-24-N-SC	22 AWG	9.5 m				
SWI12-24-N-SC	24 AWG	6.5 m				

.....

.....

REVISION HISTORY

rev.	description	date
1.0	initial release	12/04/2014
1.01	added max cable length information	02/10/2014

The revision history provided is for informational purposes only and is believed to be accurate.



Headquarters 20050 SW 112th Ave. Tualatin, OR 97062 800.275.4899

Fax 503.612.2383 cui.com techsupport@cui.com

This device complies with part 15 of the FCC Rules. Operation is subject to the following two conditions: (1) This device may not cause harmful interference, and (2) this device must accept any interference received, including interference that may cause undesired operation.

CUI offers a one (1) year limited warranty. Complete warranty information is listed on our website.

CUI reserves the right to make changes to the product at any time without notice. Information provided by CUI is believed to be accurate and reliable. However, no responsibility is assumed by CUI for its use, nor for any infringements of patents or other rights of third parties which may result from its use.

CUI products are not authorized or warranted for use as critical components in equipment that requires an extremely high level of reliability. A critical component is any component of a life support device or system whose failure to perform can be reasonably expected to cause the failure of the life support device or system, or to affect its safety or effectiveness.