

date 05/30/2013

page 1 of 4

SERIES: VHB150R | **DESCRIPTION:** DC-DC CONVERTER

FEATURES

- up to 150 W isolated output
- industry standard half brick package
- 3:1 input range (66~160 V)
- single output from 5~24 V
- 2,250 V isolation
- over current, over temperature, over voltage, and short circuit protections
- remote on/off
- efficiency up to 92.5%






MODEL	input voltage	output voltage	output current	output power	ripple and noise¹	efficiency
	range (Vdc)	(Vdc)	max (A)	max (W)	max (mVp-p)	typ (%)
VHB150R-T110-S5	66 ~ 160	5	30	150	100	92.5
VHB150R-T110-S12	66 ~ 160	12	12.5	150	150	92.5
VHB150R-T110-S24	66 ~ 160	24	6.5	150	240	92

Notes: 1. ripple and noise are measured at 20 MHz BW with $10\mu F$ tantalum capacitor and $1\mu F$ ceramic capacitor across output

PART NUMBER KEY



INPUT

parameter	conditions/description	min	typ	max	units
operating input voltage		66	110	160	Vdc
input surge voltage	100 ms max.			180	Vdc
under voltage lockout	power up power down		62 56		Vdc Vdc
positive logic remote on/off¹					
filter	PI type				

Notes:

OUTPUT

parameter	conditions/description	min	typ	max	units
line regulation	measured from high line to low line			±0.2	%
load regulation	measured from full load to zero load			±0.2	%
start-up time			45		ms
voltage accuracy				±1.5	%
transient response	25% step load change error band recover time			±5 200	% Vout µs
adjustability ²			±10		%
switching frequency	100% load, input voltage range		200		kHz
temperature coefficient			±0.03		%/°C

Notes:

PROTECTIONS

parameter	conditions/description	min	typ	max	units
over voltage protection	%Vo	115		140	%
short circuit protection	continuous				
current limit	% nominal output current	110		180	%
thermal shutdown case temp).		105		°C

SAFETY AND COMPLIANCE

parameter	conditions/description	min	typ	max	units
	input to output	2,250			Vdc
isolation voltage	input to case	2,250			Vdc
	output to case	1,500			Vdc
isolation resistance		10			МΩ
isolation capacitance			1,000		pF
safety approvals	UL 60950-1				
EMI/EMC	EN 50155 (EN 50121-3-2) with external filter				
RoHS compliant	yes				

^{1.} logic compatibility, open collector ref to -input Module ON, > 3.5 \sim 75 Vdc or open circuit Module OFF, < 1.8 Vdc

^{2.} trim-up: connect a resistor between the trim pin and -Sense trim-down: connect a resistor between the trim pin and +Sense

ENVIRONMENTAL

parameter	conditions/description	min	typ	max	units
case operating temperature		-40		100	°C
storage temperature		-55		105	°C
humidity	non-condensing			95	%

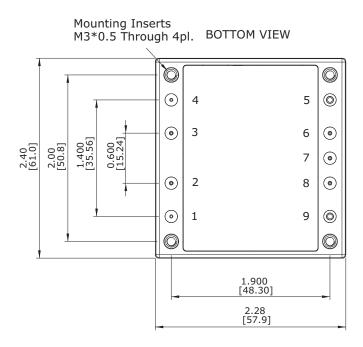
MECHANICAL

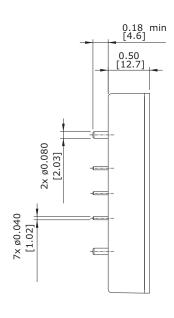
parameter	conditions/description	min	typ	max	units
dimensions	2.28 x 2.40 x 0.5 (57.9 x 61.0 x 12.7 mm)				inch
case material	aluminum baseplate with plastic case				
weight			90		g

MECHANICAL DRAWING

units: inches [mm]

tolerance: $x.xx \pm 0.2$ inches [± 0.5 mm] $x.xxx \pm 0.1$ inches [± 0.25 mm]





PIN CONNECTIONS				
PIN	FUNCTION			
1	+Vin			
2	On/Off			
3	CASE			
4	-Vin			
5	-Vo			
6	-S			
7	TRIM			
8	+S			
9	+Vo			

REVISION HISTORY

rev.	description	date
1.0	initial release	06/20/2012
1.01	misc. updates, added product photo	11/13/2012
1.02	updated input voltage range	01/29/2013
1.03	updated spec	03/14/2013
1.04	updated features section	05/30/2013

The revision history provided is for informational purposes only and is believed to be accurate.



Headquarters 20050 SW 112th Ave. Tualatin, OR 97062 800.275.4899

Fax 503.612.2383 cui.com techsupport@cui.com

CUI offers a two (2) year limited warranty. Complete warranty information is listed on our website.

CUI reserves the right to make changes to the product at any time without notice. Information provided by CUI is believed to be accurate and reliable. However, no responsibility is assumed by CUI for its use, nor for any infringements of patents or other rights of third parties which may result from its use.