AC/DC Power Module 40W, Industrial & Medical Safety

FEATURES

- ► Fully encapsulated Plastic Case
- **▶** 3 Mounting Versions:
 - PCB Mounting with Solder Pins
 - Chassis Mounting with Screw Terminals
 - DIN-Rail Mounting
- Package Dimension 88.9x63.5x30.0 mm (PCB Version)
- ► Universal Input 85-264VAC, 47-440 Hz
- ► Protection Class II
- ► Extended Operating Temp.Range -40°C to +60°C at full Load
- ► LED Output Indicator (Chassis Version Models)
- ► Industrial Safety to UL/cUL/IEC/EN 60950-1 and UL508
- ► Medical Safety Approval to ANSI/AAMI ES60601-1 2XMOPP IEC/EN 60601-1 3rd Edition CB Report
- Over Load and Over Temperature Protection
- 3 Year Product Warranty















PRODUCT OVERVIEW

The new MINMAX APM-40 series is a range of fully encapsulated AC/DC power modules. These high performance products feature an extended operating temperature range of -40°C to +80°C. Universal input voltage 85-264VAC and UL/IEC/EN safety approvals including medical safety and UL508 listing qualify these power supplies modules for applications in products with worldwide markets.EMI-filter meets EN55022, class B and FCC,part15, class B. The APM-40 series power modules provide an economical solution for many space critical applications in commercial, medical and industrial electronic equipment.

Model Selection Guide						
Model Number PCB Mounting	Output	Output Current	Output Current Input Current		Max. capacitive	Efficiency
(For model with Chassis	Voltage		115VAC, 60Hz	230VAC, 50Hz	Load	(typ.)
Mounting, add suffix C)		Max.	Max. @Max. Load			@Max. Load, 115VAC
	VDC	mA	mA(t	typ.)	μF	%
APM-40S05	5	8000	716	429	8000	81
APM-40S12	12	3330	689	414	3900	84
APM-40S15	15	2660	680	408	3900	85
APM-40S24	24	1660	687	413	680	84
APM-40D12	±12	±1660	687	413	1500#	84
APM-40D15	±15	±1330	680	408	1000#	85

For each output

Input Specifications					
Parameter	Model	Min.	Тур.	Max.	Unit
AC Voltage Input Range		85		264	VAC
Input Frequency Range	All Models	47		440	Hz
DC Voltage Input Range		120		370	VDC
No-Load Power Consumption				0.3	W
Inrush Current (Cold Start at 25°C)	115VAC			30	Α
	230VAC			60	Α

E-mail:sales@minmax.com.tw Tel:886-6-2923150



AC/DC Power Module 40W, Industrial & Medical Safety

Output Specifications						
Parameter	Conditions		Min.	Тур.	Max.	Unit
Output Voltage Accuracy				±2.0		%
Line Regulation				±0.5		%
	Single Output Model			±1.0		%
Load Regulation	Dual Out	put Models		±2.0		%
Min.Load	No minimum Load Requirement					
Diagle 9 Naise	0-20 MHz Bandwidth	5VDC Output Models		1.5	1.8	%V _{PP} of Vo
Ripple & Noise		Other Output Models		1.0	1.3	%V _{PP} of Vo
Over Voltage Protection	Zener diode clamp			120		% of Vo
Temperature Coefficient				±0.02		%/°C
Overshoot					5	%
Current Limitation	85VAC, Hiccup Mode, auto-recovery (long term overload condition may cause damage)		105			% Inom.
Short Circuit Protection	Hiccup mode, indefinite (automatic recovery)					

General Specifications					
Parameter	Conditions	Min.	Тур.	Max.	Unit
I/O Isolation Voltage (reinforced)		4000			VACrms
Leakage Current			80		μA
I/O Isolation Resistance	500 VDC	1000			МΩ
Switching Frequency			130		KHz
	115VAC, 60Hz		25		ms
Hold-up Time	230VAC, 50Hz		80		ms
MTBF (calculated)	MIL-HDBK-217F@25°C, Ground Benign	200,000			Hours
Protection Class II	According IEC/EN 60536				
Safety Approvals	IEC/EN 60950-1 CB Report, cUL/UL 60950-1, CSA-C22.2 No.60950-1, UL508 listed certificate IEC/EN 60601-1 3 rd Edition CB Report, ANSI/AAMI ES60601-1 2XMOPP, CAN/CSA-C22.2 No.60601-1 certificate				

EMC Specifications					
Parameter		Standards & Level	Performance		
EMI	EN55011, EN55022,	EN61000-6-4, EN61000-6-3, FCC part 15	Class B		
	EN60601-1-2, EN55024, E	EN60601-1-2, EN55024, EN61000-6-2, EN61000-6-1			
	ESD	EN61000-4-2 air ± 8kV , Contact ± 4kV	А		
	Radiated immunity	EN61000-4-3 10V/m	А		
	Fast transient	EN61000-4-4 ±2kV	А		
EMS	Surge	EN61000-4-5 ±1kV	А		
	Conducted immunity	EN61000-4-6 10Vrms	А		
	PFMF	EN61000-4-8 30A/M	А		
	Dips	EN61000-4-11 30% 10ms	A		
	Interruptions	EN61000-4-11 >95% 5000ms	В		

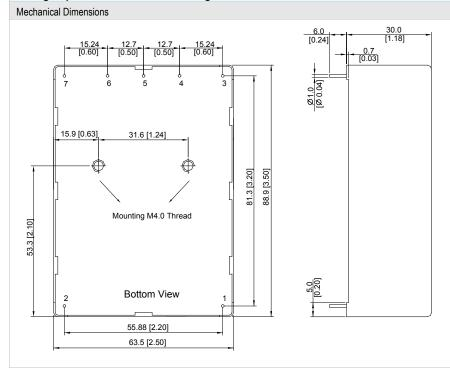
Environmental Specifications				
Parameter	Conditions	Min.	Max.	
Temperature Range (operational)	Ambient	-40°C	+80°C	
Power Derating	Above +60°C		1.5W / °C	
Storage Temperature Range		-40°C	+95°C	
Over Temperature Protection	Shutdown at 90°C (automatic recovery at approx. 67°C)			
Humidity (non condensing)			95% rel. H	
Cooling	Free-Air convection			



Notes

- 1 This product is not designed for use in critical life support systems, equipment used in hazardous environment, nuclear control systems or other such applications which necessitate specific safety and regulatory standards other the ones listed in this datasheet.
- 2 Specifications typical at Ta=+25°C, resistive load, 115VAC, 60Hz input voltage, after warm-up time rated output current unless otherwise noted.
- 3 Ripple & Noise measured with a $0.1\mu F/50V$ MLCC and a $1\mu F/50V$ Aluminum electrolytic.
- 4 Safety approvals cover frequency 47-63 Hz.
- 5 We recommend to protect the converter by a slow blow fuse in the input supply line.
- 6 Other input and output voltage may be available, please contact factory.
- 7 To order the module with chassis mount package, please add a suffix C (e.g. APM-40S05C).
- 8 Part number for DIN-Rail mounting bracket: AC-DIN-02
- 9 That "natural convection" is about 20LFM but is not equal to still air (0 LFM).
- 10 Specifications are subject to change without notice.

Package Specifications PCB Mounting



Pin Connections			
Pin	Single Output	Dual Output	
1	AC (N)	AC (N)	
2	AC (L)	AC (L)	
3	+Vout	+Vout	
4	No Pin	No Pin	
5	-Vout	Common	
6	No Pin	No Pin	
7	NC	-Vout	

NC: No Connection

- ► All dimensions in mm (inches)
- ► Tolerance: ±0.5 (±0.02)
- ▶ Pin diameter Ø 1.0 ±0.1 (0.04±0.004)

Physical Characteristics

Case Size : 88.9x63.5x30.0mm (3.50x2.50x1.18 inches)

Case Material : Plastic resin (flammability to UL 94V-0 rated)

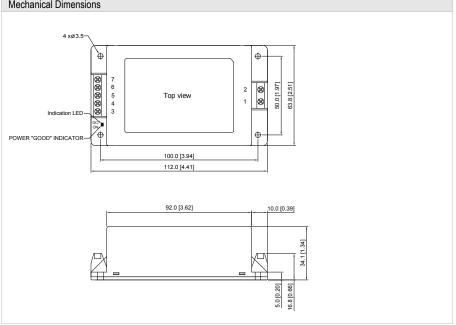
Pin Material : Copper Alloy with Gold Plate Over Nickel Subplate

Weight : 310g



AC/DC Power Module 40W, Industrial & Medical Safety





Conn	Connections				
Pin	Single Output	Dual Output			
1	AC (N)	AC (N)			
2	AC (L)	AC (L)			
3	+Vout	+Vout			
4	NC	NC			
5	-Vout	Common			
6	NC	NC			
7	NC	-Vout			

NC: No Connection

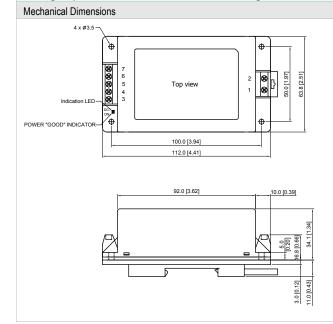
- ► All dimensions in mm (inches)
- ➤ Tolerance: ±0.5 (±0.02)

Physical Characteristics

Case Size : 112.0x63.8x34.1mm (4.41x2.51x1.34 inches)
Case Material : Plastic resin (flammability to UL 94V-0 rated)

Weight : 320g

Package Specifications with DIN Rail Mounting Bracket



Physical Characteristics

Case Size : 112.0x63.8x34.1mm (4.41x2.51x1.34 inches)
Case Material : Plastic resin (flammability to UL 94V-0 rated)

Weight : 374g

E-mail:sales@minmax.com.tw Tel:886-6-2923150

2014/08/07 REV:1 Page 4 of 5

www.minmax.com.tw





DIN-Rail Mounting Bracket (Order code for Kit: AC-DIN-02)

