

**date** 03/12/2013

page 1 of 4

# **SERIES:** VAWQ6 | **DESCRIPTION:** DC-DC CONVERTER

#### **FEATURES**

- up to 6 W isolated output
- wide input (4:1)
- industry standard 24 pin DIP package style
- single and dual regulated outputs
- 3,000 V isolation (H version)
- short circuit protection
- wide temperature (-25~71°C)
- efficiency up to 80%

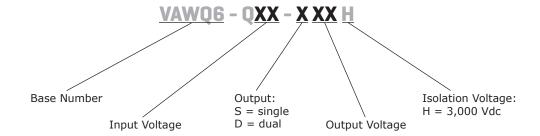




MODEL		put tage	output voltage	output current	output power	ripple and noise¹	efficiency
	<b>typ</b> (Vdc)	range (Vdc)	(Vdc)	max (mA)	max (W)	<b>max</b> (mVp-p)	<b>typ</b> (%)
VAWQ6-Q24-S3R3	24	9~36	3.3	1,000	3.3	100	72
VAWQ6-Q24-S5	24	9~36	5	1,000	5	100	78
VAWQ6-Q24-S12	24	9~36	12	470	5.64	120	80
VAWQ6-Q24-S15	24	9~36	15	400	6	150	80
VAWQ6-Q24-D5	24	9~36	±5	±500	5	100	78
VAWQ6-Q24-D12	24	9~36	±12	±230	5.52	120	80
VAWQ6-Q24-D15	24	9~36	±15	±190	5.7	150	80
VAWQ6-Q48-S3R3	48	18~72	3.3	1,000	3.3	100	70
VAWQ6-Q48-S5	48	18~72	5	1,000	5	100	78
VAWQ6-Q48-S12	48	18~72	12	470	5.64	120	79
VAWQ6-Q48-S15	48	18~72	15	400	6	150	80
VAWQ6-Q48-D5	48	18~72	±5	±500	5	100	77
VAWQ6-Q48-D12	48	18~72	±12	±230	5.52	120	79
VAWQ6-Q48-D15	48	18~72	±15	±190	5.7	150	80

Notes: 1. ripple and noise are measured at 20 MHz BW with  $10\mu\text{F}$  tantalum capacitor and  $1\mu\text{F}$  ceramic capacitor across output

## **PART NUMBER KEY**



CUI Inc | SERIES: VAWQ6 | DESCRIPTION: DC-DC CONVERTER date 03/12/2013 | page 2 of 4

## **INPUT**

parameter	conditions/description	min	typ	max	units
operating input voltage	12 V model 24 V model	9 18	24 48	36 72	Vdc Vdc
input filter	PI type				

### **OUTPUT**

parameter	conditions/description	min	typ	max	units
line regulation	measured from low line to high line			±0.5	%
load regulation	single output models¹ dual output models²			±0.5 ±1.0	% %
voltage accuracy				±2.0	%
voltage balance	dual output models			±1.0	%
switching frequency		200			kHz
temperature coefficient				±0.05	%/°C

Notes:

## **PROTECTIONS**

parameter	conditions/description	min	typ	max	units
short circuit protection	continuous				

### **SAFETY AND COMPLIANCE**

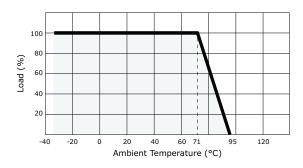
parameter	conditions/description	min	typ	max	units
isolation voltage		3,000			Vdc
insulation resistance		1,000			MΩ
RoHS compliant	yes				

## **ENVIRONMENTAL**

parameter	conditions/description	min	typ	max	units
operating temperature		-25		71	°C
case temperature				95	°C
storage temperature		-40		100	°C

<sup>1.</sup> measured from 10% to 100% full load 2. measured from 25% to 100% full load

### **DERATING CURVES**



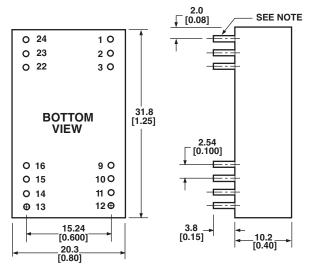
#### **MECHANICAL**

parameter	conditions/description	min	typ	max	units
dimensions	1.25 x 0.80 x 0.40 (31.8 x 20.3 x 10.2 mm)				inch
case material	non-conductive black plastic				
weight			12.5		g

## **MECHANICAL DRAWING**

units: mm [inches]

tolerance: inches:  $x.xx = \pm 0.02$ ,  $x.xxx = \pm 0.010$ mm:  $x.xx = \pm 0.5$ ,  $x.xxx = \pm 0.25$ Note: Pin diameter 0.02 inch (0.5 mm)



PIN CONNECTIONS					
	SINGLE OUTPUT	DUAL OUTPUT			
PIN	FUNCTION	FUNCTION			
1,24	NP	NP			
2,3	-Vin	-Vin			
4,5	NP	NP			
9	NC	Common			
10,15	NC	NC			
11	NC	-Vo			
12,13	NP	NP			
14	+Vo	+Vo			
16	-Vo	Common			
20,21	NP	NP			
22,23	+Vin	+Vin			

NP = No Pin

NC = No connection

#### **REVISION HISTORY**

rev.	description	date
1.0	initial release	10/13/2008
1.01	updated information	04/09/2009
1.02	updated to new template	08/22/2011
1.03	V-Infinity branding removed	09/11/2011
1.04	updated spec	03/12/2013

The revision history provided is for informational purposes only and is believed to be accurate.



**Headquarters** 20050 SW 112th Ave. Tualatin, OR 97062 **800.275.4899** 

Fax 503.612.2383 **cui**.com techsupport@cui.com

CUI offers a two (2) year limited warranty. Complete warranty information is listed on our website.

CUI reserves the right to make changes to the product at any time without notice. Information provided by CUI is believed to be accurate and reliable. However, no responsibility is assumed by CUI for its use, nor for any infringements of patents or other rights of third parties which may result from its use.