
muRata Power Solutions



FEATURES

- UL60950 Reinforced Insulation
- ANSI/AAMI ES60601-1, 2 MOOP's recognition pending
- 4:1 Wide range voltage input³
- Operating temperature range –40°C to 85°C
- 5.2kVDC isolation 'Hi Pot Test'
- Typical efficiency to 88%
- 5V, 12V & 48V Nominal input
- Power density 0.94W/cm³
- 5mm creepage guaranteed
- Under voltage lock out
- Control pin option

PRODUCT OVERVIEW

The NCM6 series of DC/DC converters offers single & dual output voltages from wide input voltage ranges ranges of 4.5-9, 9-36V & 18-75V. The NCM6 is housed in an industry standard package with a standard pinout. The NCM6 is encapsulated for superior thermal performance.

Applications include medical, telecommunication battery powered systems, process control and distributed power systems.



1 To order with optional control pin insert an 'E' prior to the suffix C, i.e. NCM6S1205EC.

2 Calculated using MIL-HDBK-217F FN2, parts stress method with nominal input voltage at full load.

3. 5V inputs have a 2:1 input range.

All specifications typical at TA=25°C, nominal input voltage and rated output current unless otherwise specified.

www.murata-ps.com

All enquiries: www.murata-ps.com/support

Isolated 6W Wide Input Single & Dual Output DC/DC Converters

SELECTION GUID	E								
	Input Voltage	Output Voltage	Output Current	Efficiency Efficience		ency	Isolation Capacitance	MTTF ²	
Order Code ¹	Nom.	vollage	Current	5V or 12	5V or 12V or 48V		Input	Capacitatice	
	V	V	А	Min. %	Typ. %	Min. %	Тур. %	pF	Hrs
NCM6D0505C	5	±5	±0.6	78	80			10	492,600
NCM6D0512C	5	±12	±0.25	81	83			15	537,754
NCM6D0515C	5	±15	±0.2	81	83			15	462,042
NCM6S0503C	5	3.3	1.52	73	75			15	548,686
NCM6S0505C	5	5	1.2	77	80			15	576,445
NCM6S0512C	5	12	0.5	80	82			20	608,806
NCM6S0515C	5	15	0.4	80	82			15	566,572
NCM6D1205C	12	±5	±0.6	81	83	79	80	15	285,466
NCM6D1212C	12	±12	±0.25	86	88	81	84	25	412,808
NCM6D1215C	12	±15	±0.2	85	87	82	84	25	366,356
NCM6S1203C	12	3.3	1.52	75	79	74	77	12	685,045
NCM6S1205C	12	5	1.2	81	82	79	80	15	475,352
NCM6S1212C	12	12	0.5	84	86	81	83	25	490,876
NCM6S1215C	12	15	0.4	85	87	82	84	25	457,651
NCM6D4805C	48	±5	±0.6	77	80	79	81	10	393,923
NCM6D4812C	48	±12	±0.25	78	82	82	84	22	444,419
NCM6D4815C	48	±15	±0.2	81	83	84	86	25	409,328
NCM6S4803C	48	3.3	1.52	71	74	71	76	12	552,818
NCM6S4805C	48	5	1.2	74	78	75	80	15	467,793
NCM6S4812C	48	12	0.5	79	82	83	84	20	520,610
NCM6S4815C	48	15	0.4	81	83	85	86	25	499,288

SELECTION GUIDE (Continued)

SELECTION GOIL		Input C	urrent		Dinala 8 Maina
Order Code	0% Load	100% Load	0% Load	100% Load	Ripple & Noise
Ulder Code	Typ. 5V, 12V	or 48V Input	Тур. 24	IV Input	Тур.
	mA	mA	mA	mA	mVp/p
NCM6D0505C	20	1500			20
NCM6D0512C	25	1450			20
NCM6D0515C	30	1450			15
NCM6S0503C	8	1300			10
NCM6S0505C	20	1500			20
NCM6S0512C	25	1500			90
NCM6S0515C	30	1500			90
NCM6D1205C	11	600	9	310	100
NCM6D1212C	13	560	12	300	100
NCM6D1215C	15	570	13	300	100
NCM6S1203C	10	525	9	270	60
NCM6S1205C	10	610	9	315	25
NCM6S1212C	15	575	12	300	70
NCM6S1215C	15	575	13	300	105
NCM6D4805C	6	160	7	310	150
NCM6D4812C	8	150	9	300	100
NCM6D4815C	8	150	10	300	150
NCM6S4803C	10	140	7	275	30
NCM6S4805C	10	160	7	300	25
NCM6S4812C	10	150	9	300	70
NCM6S4815C	10	150	10	300	95

NCM6 Series

Isolated 6W Wide Input Single & Dual Output DC/DC Converters

INPUT CHARACTERISTICS			_				
Parameter	Conditions		Min.	Тур.	Max.	Units	
	NCM6X05		4.5	5	9		
Voltage range	NCM6X12	9	12	36	V		
	NCM6X48		18	48	75		
	Turn on threshold NCM6X05		4.2		_		
	Turn off threshold NCM6X05		3.6		V		
Under voltage lock out	Turn on threshold NCM6X12		8.2				
	Turn off threshold NCM6X12		6.5				
	Turn on threshold NCM6X48			14		_	
Reflected ripple current	Turn off threshold NCM6X48 All variants			13.7 10		mA p-	
	Air varianto			10		питр	
ISOLATION CHARACTERISTICS Parameter	Conditions		Min.	Тур.	Max.	Units	
Isolation test voltage	Flash tested		5200	Typ.	Wax.	VDC	
Resistance	Viso = 1kVDC		1			GΩ	
OUTPUT CHARACTERISTICS							
Parameter	Conditions		Min.	Тур.	Max.	Units	
	5V, 12V & 15V output types				6		
Rated power	3.3V output types				5	W	
	D4812C & D4815C, SXX03C, SXX12			±2			
	SXX05C			±2.5			
Voltage set point accuracy	D1212C & D1215C				±3	%	
voltage set point accuracy		Desitive				70	
	D0505C, D0512C, D0515C, D1205C & D4805C	Positive			±2		
	D12050 & D48050	Negative			±3		
ine regulation	Low line to high line	Single		0.1	0.5	%	
Line regulation		Dual		0.1	0.75	70	
	10% total load to 100% total load	NCM6xxx03C, D0512C & D0515C		0.5	1	%	
Load Regulation		NCM6xxx05C		0.3	1		
		NCM6Sxx12C, NCM6Sxx15C, D1212C, D1215C, D4812C & D4815C		0.06	0.5		
	% voltage change on negative out- put when positive load varies from	5V			5	%	
Cross Regulation	12.5% to 37.5% with negative load fixed at 50%	12V & 15V			3		
Minimum output load for specification (see application	10% of rated load						
notes)							
	Peak deviation - Single Output (25-7 - Dual Output (12.5-3						
	SXX03C			10		0/1/	
	SXX05C			8			
	S4815			2			
	D0505, S0512 & S0515			5			
Transient Response	D0512 & D0515			2		%Vout	
	D1205			6			
	D1212, D1215 & S4812			3			
	D4805 & D4815			9			
	D4812			1			
	S1212 & S1215			4			
	Settling time (within 1% Vout Nom.)		250		μs		

www.murata-ps.com

All enquiries: www.murata-ps.com/support

KDC_NCM6C.B01 Page 2 of 19

NCM6 Series

Isolated 6W Wide Input Single & Dual Output DC/DC Converters

ABSOLUTE MAXIMUM RATINGS	
Short-circuit protection (for SELV input voltages)	Continuous
Lead temperature 1.0mm from case for 10 seconds (to JEDEC JESD22-B106 ISS C)	260°C
Input voltage, NCM6X05	10V
Input voltage, NCM6X12	40V
Input voltage, NCM6X48	80V
Control pin input voltage	±20V

GENERAL CHARACTERISTICS ¹					
Parameter	Conditions	Min.	Тур.	Max.	Units
Switching frequency			300		kHz
Control pin input	Module on (or pin unconnected)			1.0	V
	Module off	3.0			

TEMPERATURE CHARACTERISTICS					
Parameter	Conditions	Min.	Тур.	Max.	Units
Operation		-40		85	
Storage		-50		125	
	D0515, D1212, D1215, D4815, S1212, S1215, S4812, S4815		35		
Casa tomporatura rica abova ambient	D0512, D4812, S1203, S1205		40		°C
Case temperature rise above ambient	D0505, D1205, D4805, S0503, S0512, 0515, 4803, 4805		45		
	S0505C		47		
Thermal shutdown	Case Temperature				

RoHS COMPLIANCE INFORMATION



This series is compatible with RoHS soldering systems with a peak wave solder temperature of 260°C for 10 seconds. The pin termination finish on this product series is a Gold flash (0.05-0.10 micron) over Nickel Preplate. The series is backward compatible with Sn/Pb soldering systems. For further information, please visit www.murata-ps.com/rohs

NCM6 Series

Isolated 6W Wide Input Single & Dual Output DC/DC Converters

APPLICATION NOTES

Output Capacitance and start-up times

The NCM6 series does not require output capacitors to meet datasheet specification. To meet datasheet specification, output capacitance should not exceed:

Part No.	Maximun Load Capacitance (per output)	Start-up times
Fait NO.	μF	ms
NCM6D0505C	220	6
NCM6D0512C	100	12
NCM6D0515C	100	18
NCM6S0503C	470	4
NCM6S0505C	220	7
NCM6S0512C	100	12
NCM6S0515C	100	17
NCM6D1205C	220	5
NCM6D1212C	100	12
NCM6D1215C	100	17
NCM6S1203C	470	2
NCM6S1205C	220	6
NCM6S1212C	100	14
NCM6S1215C	100	17
NCM6D4805C	220	10
NCM6D4812C	100	40
NCM6D4815C	100	60
NCM6S4803C	470	2
NCM6S4805C	220	5
NCM6S4812C	100	15
NCM6S4815C	100	20

Control Pin

This provides an OFF function which puts the converter into a low power mode when >3V is applied to the pin. When the control pin is left un-connected or less than 1V the converter is 0N

Minimum Load

The minimum load to meet full datasheet specification is 10% of the full rated load across the specified input voltage range. Between 0% and 10% output loading, the output voltage will remain within data sheet specification however, output ripple and noise may increase but will still be below 150mV p-p.

TECHNICAL NOTES

ISOLATION VOLTAGE

'Hi Pot Test', 'Flash Tested', 'Withstand Voltage', 'Proof Voltage', 'Dielectric Withstand Voltage' & 'Isolation Test Voltage' are all terms that relate to the same thing, a test voltage, applied for a specified time, across a component designed to provide electrical isolation, to verify the integrity of that isolation.

Murata Power Solutions NCM6 series of DC/DC converters are all 100% production tested at their stated isolation voltage. This is 5.2kVDC for 1 second.

A question commonly asked is, "What is the continuous voltage that can be applied across the part in normal operation?"

The NCM6 series has been recognized by Underwriters Laboratory to 250Vrms for Reinforced Insulation.

REPEATED HIGH-VOLTAGE ISOLATION TESTING

It is well known that repeated high-voltage isolation testing of a barrier component can actually degrade isolation capability, to a lesser or greater degree depending on materials, construction and environment. We therefore strongly advise against repeated high voltage isolation testing, but if it is absolutely required, that the voltage be reduced by 20% from specified test voltage.

NCM6 Series

Isolated 6W Wide Input Single & Dual Output DC/DC Converters

SAFETY APPROVAL

ANSI/AAMI ES60601-1

The NCM6 series is pending recognition by Underwriters Laboratory (UL) to ANSI/AAMI ES60601-1 and provides 2 MOOP (means of operator protection) based upon a working voltage of 250 Vrms max., between Primary and Secondary.

UL 60950

The NCM6 series has been recognised by Underwriters Laboratory (UL) to UL 60950 for reinforced insulation to a working voltage of 250Vrms.

FUSING

The NCM6 Series of converters are not internally fused so to meet the requirements of UL an anti-surge input line fuse should always be used with ratings as defined below.

Input Voltage, 5V 3A 2A

Input Voltage, 12V

Input Voltage, 48V 1A

All fuses should be UL recognized and rated to at least the maximum allowable DC input voltage.

CHARACTERISATION TEST METHODS

Ripple & Noise Characterisation Method

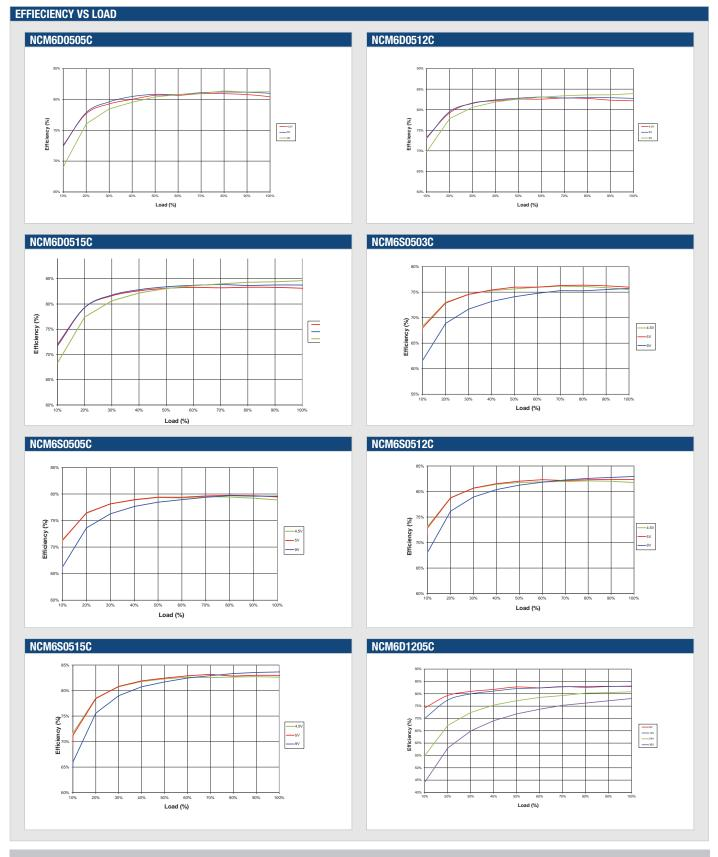
Ripple and noise measurements are performed with the following test configuration.

C1	1µF X7R multilayer ceramic capacitor, voltage rating to be a minimum of 3 times the output voltage of the DC/DC converter
C2	10μ F tantalum capacitor, voltage rating to be a minimum of 1.5 times the output voltage of the DC/DC converter with an ESR of less than $100 \text{ m}\Omega$ at 100 kHz
C3	100nF multilayer ceramic capacitor, general purpose
R1	450Ω resistor, carbon film, ±1% tolerance
R2	50Ω BNC termination
T1	3T of the coax cable through a ferrite toroid
RLOAD	Resistive load to the maximum power rating of the DC/DC converter. Connections should be made via twisted wires
Measured va	lues are multiplied by 10 to obtain the specified values.
	DCDC Convertier C1 C2 C3 R1 T1 R2 SUPPLY Uttott Output

www.murata-ps.com

NCM6 Series

Isolated 6W Wide Input Single & Dual Output DC/DC Converters



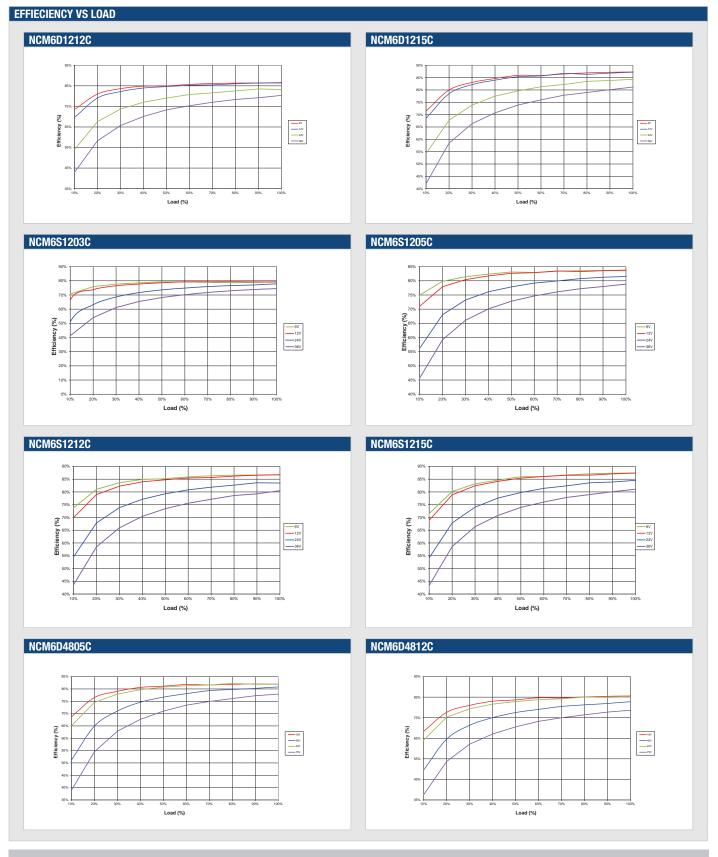
www.murata-ps.com

All enquiries: www.murata-ps.com/support

KDC_NCM6C.B01 Page 6 of 19

NCM6 Series

Isolated 6W Wide Input Single & Dual Output DC/DC Converters



www.murata-ps.com

All enquiries: www.murata-ps.com/support

KDC_NCM6C.B01 Page 7 of 19

NCM6 Series

Isolated 6W Wide Input Single & Dual Output DC/DC Converters

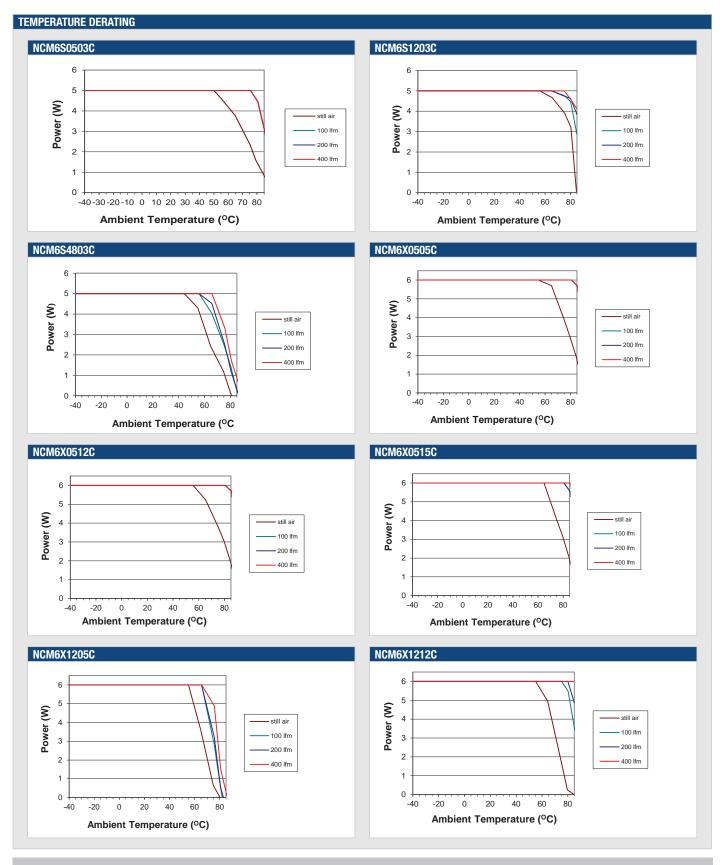


All enquiries: www.murata-ps.com/support

KDC_NCM6C.B01 Page 8 of 19

NCM6 Series

Isolated 6W Wide Input Single & Dual Output DC/DC Converters



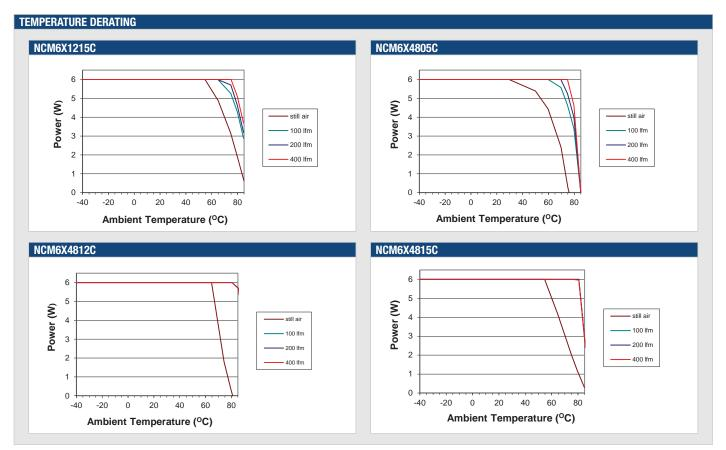
www.murata-ps.com

KDC_NCM6C.B01 Page 9 of 19

All enquiries: www.murata-ps.com/support

NCM6 Series

Isolated 6W Wide Input Single & Dual Output DC/DC Converters



EMC FILTERING AND SPECTRA

FILTERING

The module includes a basic level of filtering, sufficient for many applications. Where lower noise levels are desired, filters can easily be added to achieve any required noise performance.

A DC/DC converter generates noise in two principle forms: that which is radiated from its body and that conducted on its external connections. There are three separate modes of conducted noise: input differential, output differential and input-output.

This last appears as common mode at the input and the output, and cannot therefore be removed by filtering at the input or output alone. The first level of filtering is to connect capacitors between input and output returns, to reduce this form of noise. It typically contains high harmonics of the switching frequency, which tend to appear as spikes on surrounding circuits. The voltage rating of this capacitor must match the required isolation voltage. (Due to the great variety in isolation voltage and required noise performance, this capacitor has not been included within the converter.)

Input ripple is a voltage developed across the internal Input decoupling capacitor. It is therefore measured with a defined supply source impedance. Although simple series inductance will provide filtering, on its own it can degrade the stability. A shunt capacitor is therefore recommended across the converter input terminals, so that it is fed from a low impedance.

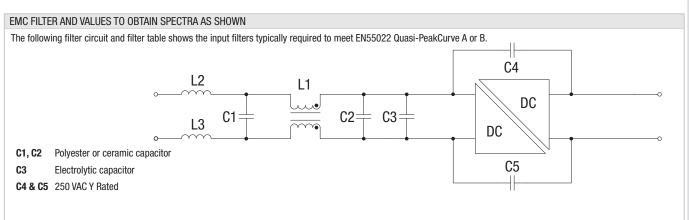
If no filtering is required, the inductance of long supply wiring could also cause a problem, requiring an input decoupling capacitor for stability. An electrolytic will perform well in these situations. The input-output filtering is performed by the common-mode choke on the primary. This could be placed on the output, but would then degrade the regulation and produce less benefit for a given size, cost, and power loss.

Radiated noise is present in magnetic and electrostatic forms. Thanks to the small size of these units, neither form of noise will be radiated "efficiently", so will not normally cause a problem. Any question of this kind usually better repays attention to conducted signals.

NCM6 Series

Isolated 6W Wide Input Single & Dual Output DC/DC Converters

EMC FILTERING AND SPECTRA



Part Number	C1	C2	C3	C4	C5	L1	L2	L3
NCM6S0503C	1µF	1µF	1000µF	10nF	10nF	51105C	20µH	Not required
NCM6S0505C	1µF	1µF	1000µF	10nF	10nF	51105C	60µH	Not required
NCM6S0512C	1µF	1µF	1000µF	15nF	15nF	51305C	60µH	60µH
NCM6S0515C	1µF	1µF	1000µF	15nF	15nF	51305C	60µH	60µH
NCM6D0505C	1µF	1µF	1000µF	10nF	10nF	51105C	20µH	Not required
NCM6D0512C	1µF	1µF	1000µF	10nF	10nF	51105C	20µH	Not required
NCM6D0515C	1µF	1µF	1000µF	10nF	10nF	51105C	20µH	Not required
NCM6S1203C	1µF	1µF	47µF	10nF	10nF	51105C	Not required	Not required
NCM6S1205C	1µF	1µF	47µF	10nF	10nF	51105C	60µH	Not required
NCM6S1212C	1µF	1µF	47µF	10nF	10nF	51105C	20µH	Not required
NCM6S1215C	1µF	1µF	47µF	10nF	10nF	51105C	20µH	Not required
NCM6D1205C	1µF	1µF	47µF	10nF	10nF	51105C	Not required	Not required
NCM6D1212C	1µF	1µF	47µF	10nF	10nF	51105C	Not required	Not required
NCM6D1215C	1µF	1µF	47µF	10nF	10nF	51105C	20µH	Not required
NCM6S4803C	1µF	1µF	47µF	10nF	10nF	51105C	Not required	Not required
NCM6S4805C	1µF	1µF	47µF	10nF	10nF	51505C	Not required	Not required
NCM6S4812C	1µF	1µF	47µF	10nF	10nF	51505C	Not required	Not required
NCM6S4815C	1μF	1μF	47μF	10nF	10nF	51505C	Not required	Not required
NCM6D4805C	1µF	1µF	47µF	10nF	10nF	51505C	Not required	Not required
NCM6D4812C	1µF	1µF	47µF	10nF	10nF	51505C	60µH	Not required
NCM6D4815C	1µF	1µF	47µF	10nF	10nF	51505C	Not required	Not required

NCM6 Series

Isolated 6W Wide Input Single & Dual Output DC/DC Converters

EMC FILTERING AND SPECTRA

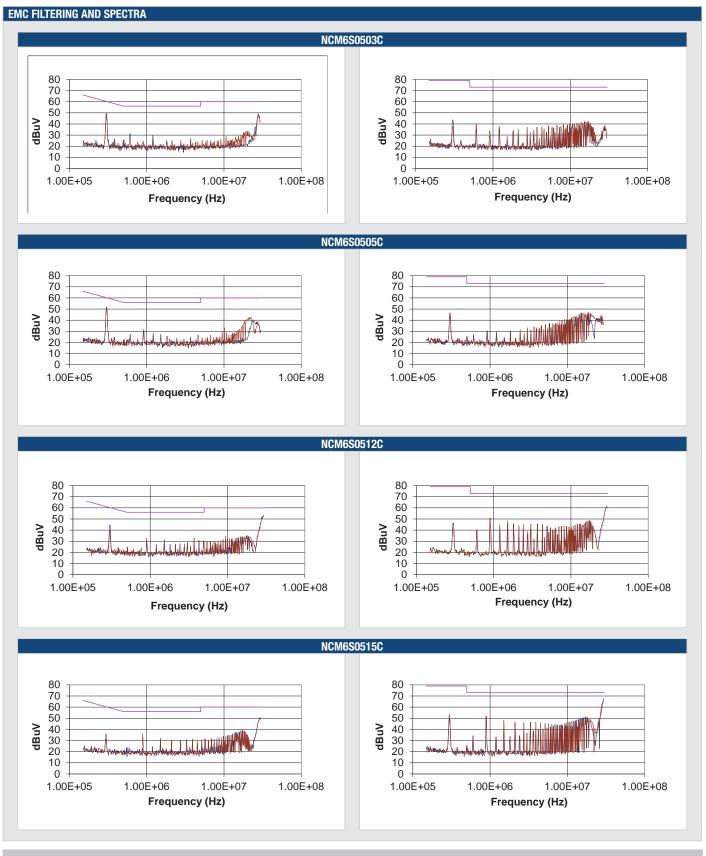
TO MEET CURVE	: A							
Part Number	C1	C2	C3	C4	C5	L1	L2	L3
NCM6S0503C	1µF	1µF	1000µF	Not required	Not required	51105C	60µH	60µH
NCM6S0505C	1µF	1µF	1000µF	Not required	Not required	51105C	60µH	60µH
NCM6S0512C	1µF	1µF	1000µF	Not required	Not required	51305C	60µH	60µH
NCM6S0515C	1µF	1µF	1000µF	Not required	Not required	51305C	60µH	60µH
NCM6D0505C	1µF	1µF	1000µF	Not required	Not required	51105C	60µH	60µH
NCM6D0512C	1µF	1µF	1000µF	Not required	Not required	51105C	60µH	60µH
NCM6D0515C	1µF	1µF	1000µF	Not required	Not required	51105C	60µH	60µH
NCM6S1203C	1µF	1µF	47µF	Not required	Not required	51105C	60µH	60µH
NCM6S1205C	1µF	1µF	47µF	Not required	Not required	51105C	60µH	60µH
NCM6S1212C	1µF	1µF	47µF	Not required	Not required	51105C	60µH	60µH
NCM6S1215C	1µF	1µF	47µF	Not required	Not required	51105C	60µH	60µH
NCM6D1205C	1µF	1µF	47µF	Not required	Not required	51105C	60µH	60µH
NCM6D1212C	1µF	1µF	47µF	Not required	Not required	51105C	60µH	60µH
NCM6D1215C	1µF	1µF	47µF	Not required	Not required	51105C	60µH	60µH
NCM6S4803C	1µF	1µF	47µF	Not required	Not required	51105C	60µH	60µH
NCM6S4805C	1µF	1µF	47µF	Not required	Not required	51505C	60µH	60µH
NCM6S4812C	1µF	1µF	47µF	Not required	Not required	51505C	60µH	60µH
NCM6S4815C	1µF	1µF	47µF	Not required	Not required	51505C	60µH	60µH
NCM6D4805C	1µF	1µF	47µF	Not required	Not required	51505C	60µH	60µH
NCM6D4812C	1µF	1µF	47µF	Not required	Not required	51505C	60µH	60µH
NCM6D4815C	1µF	1µF	47µF	Not required	Not required	51505C	60µH	60µH

www.murata-ps.com

All enquiries: www.murata-ps.com/support KDC_NCM6C.B01 Page 12 of 19

NCM6 Series

Isolated 6W Wide Input Single & Dual Output DC/DC Converters



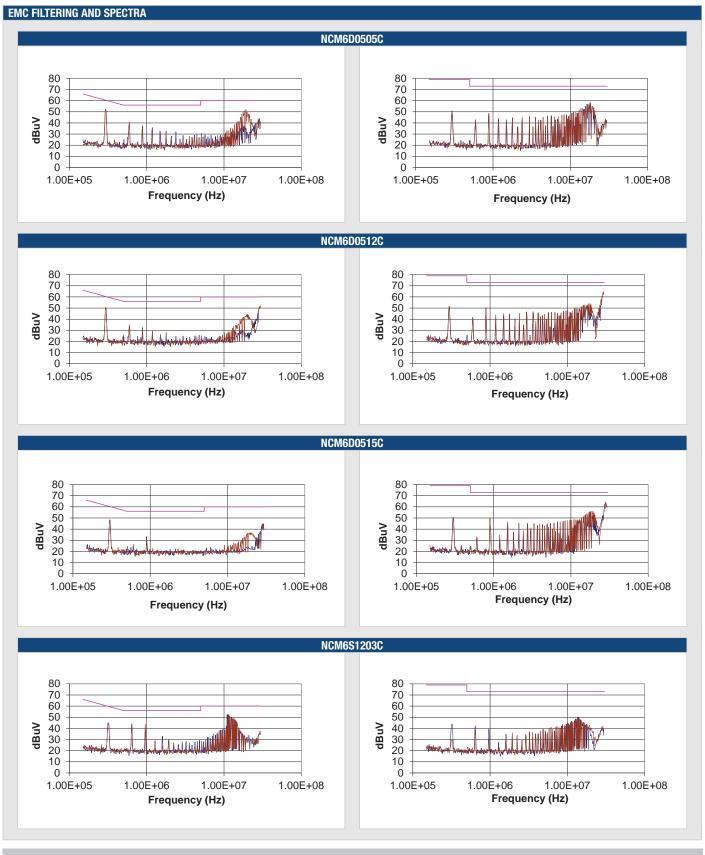
www.murata-ps.com

All enquiries: www.murata-ps.com/support

KDC_NCM6C.B01 Page 13 of 19

NCM6 Series

Isolated 6W Wide Input Single & Dual Output DC/DC Converters



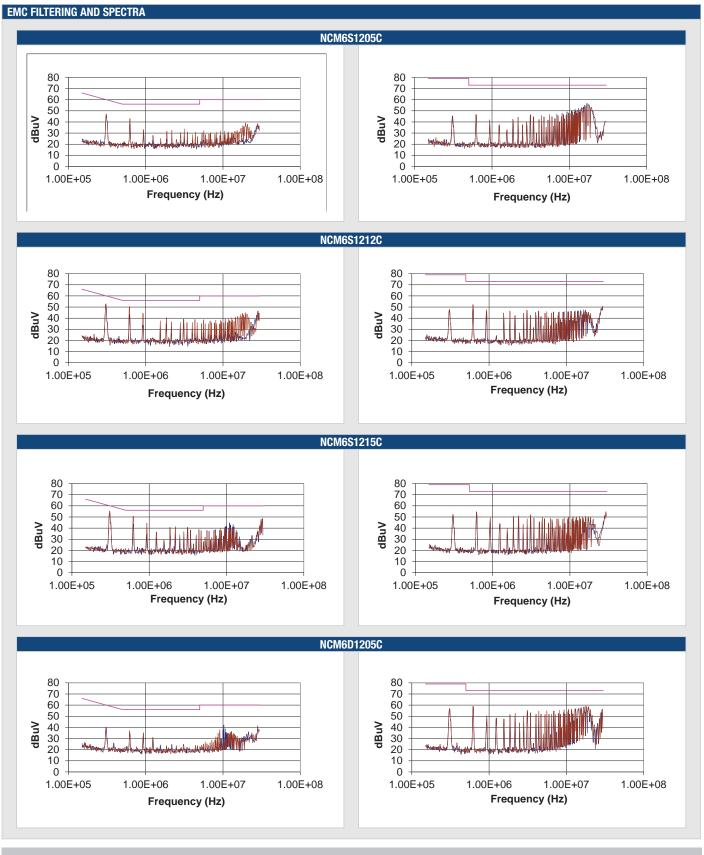
www.murata-ps.com

All enquiries: www.murata-ps.com/support

KDC_NCM6C.B01 Page 14 of 19

NCM6 Series

Isolated 6W Wide Input Single & Dual Output DC/DC Converters



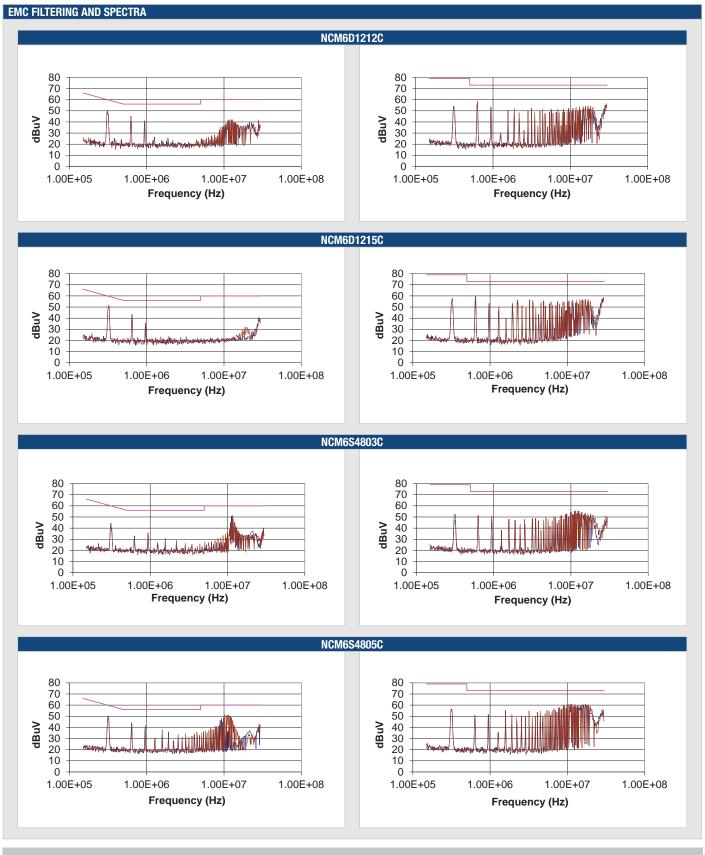
www.murata-ps.com

All enquiries: www.murata-ps.com/support

KDC_NCM6C.B01 Page 15 of 19

NCM6 Series

Isolated 6W Wide Input Single & Dual Output DC/DC Converters



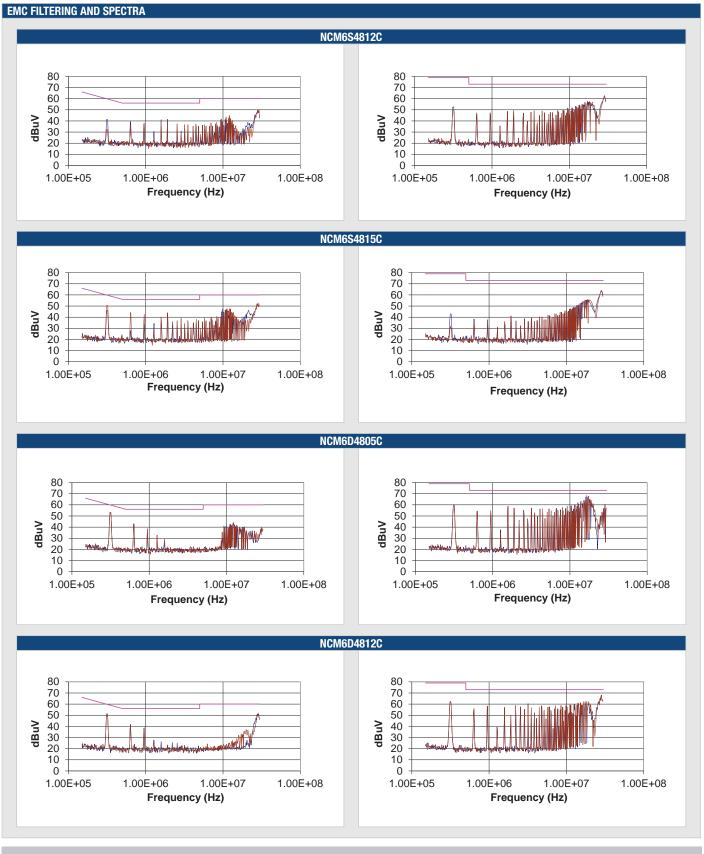
www.murata-ps.com

All enquiries: www.murata-ps.com/support

KDC_NCM6C.B01 Page 16 of 19

NCM6 Series

Isolated 6W Wide Input Single & Dual Output DC/DC Converters



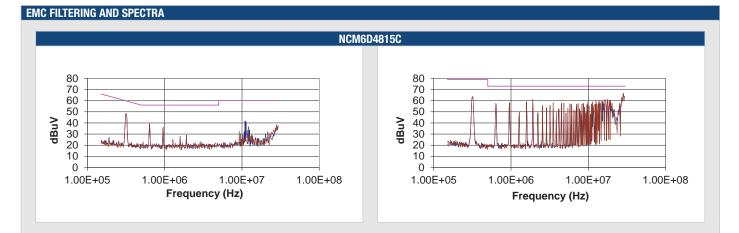
www.murata-ps.com

All enquiries: www.murata-ps.com/support

KDC_NCM6C.B01 Page 17 of 19


NCM6 Series

Isolated 6W Wide Input Single & Dual Output DC/DC Converters



NCM6 Series

Isolated 6W Wide Input Single & Dual Output DC/DC Converters



Murata Power Solutions, Inc. 11 Cabot Boulevard, Mansfield, MA 02048-1151 U.S.A. ISO 9001 and 14001 REGISTERED



and the Life and Safety Critical Application Sales Policy: Refer to: http://www.murata-ps.com/requirements/

Murata Power Solutions, Inc. makes no representation that the use of its products in the circuits described herein, or the use of other technical information contained herein, will not infringe upon existing or future patent rights. The descriptions contained herein do not imply the granting of licenses to make, use, or sell equipment constructed in accordance therewith. Specifications are subject to change without notice. @ 2014 Murata Power Solutions, Inc.

All enquiries: www.murata-ps.com/support

www.murata-ps.com/support

KDC_NCM6C.B01 Page 19 of 19